

St. Norbert College Athletics Communications

Dan Lukes, Assistant Athletics Director/Athletics Communications 2016 Mulva Family Fitness & Sports Center - De Pere, Wisconsin 54115 920-403-4077 - phone 920-403-3128 - FAX dan.lukes@snc.edu - e-mail Web site - www.snc.edu/athletics

St. Norbert College Green Knights Hockey Preview NCAA DIVISION III FROZEN FOUR

Fri., Mar. 23 - No. 1 St. Norbert (25-4-1) vs. Colby (17-10-2) - 6:30 p.m. EDT Sat., Mar. 24 - vs. No. 6 Salve Regina (21-5-2) or No. 4 UW-Stevens Point (21-5-3) - 7 p.m. EDT Herb Brooks Arena (7,700) - Lake Placid, New York

Game Overview:

Historic Herb Brooks Arena hosts the Frozen Four as four teams converge in Lake Placid to determine the 2018 NCAA Division III champion. St. Norbert is aiming for its fifth national title in 11 years, capturing the crown at Lake Placid in 2008 and 2012, in 2011 at Minneapolis and in 2014 at Lewiston, Maine. UW-Stevens Point is hunting for its sixth national title, with its last coming in 2016. Salve Regina and Colby are both making its first Frozen Four appearances.

Broadcast:

The game will be on the audio streamed Webcast with Tim Derozier on the call at http://portal.stretchinternet.com/snc/

The Turner Sports video streamed live webcast with Ralph Bednarczyk and Ray Biggs on the call will be available online for free at the NCAA Championships live broadcast website at http://www.ncaa.com/liveschedule

2017-2018 NCHA Standings				
Team	W-L-T	Points	Overall	
Adrian	17-1-0	34	24-6-0	
St. Norbert	15-3-0	30		
Marian	12-6-0		20-8-1	
Concordia-Wis	12-6-0	24	16-9-2	
Lake Forest	10-6-2	22	15-11-2	
St. Scholastica		19	15-11-1	
Lawrence		17	10-15-2	
MSOE	7-10-1	15	11-14-2	
Northland	6-10-2	14	9-13-3	
Aurora	4-12-2	10	5-15-5	
Trine	2-14-2		6-17-2	
Finlandia	0-17-1	1	1-22-1	

Games on Saturday, March 17 NCAA Division III - Quarterfinals Salve Regina 4, Nichols 3 UW-Stevens Point 5, Adrian 2 St. Norbert 5, Augsburg 2 Colby 2, SUNY-Geneseo 1 Games on Friday, March 23 NCAA Division III - Semifinals Salve Regina vs. UW-Stevens Point, 2 p.m. St. Norbert vs. Colby, 5:30 p.m. Game on Saturday, March 24 NCAA Div. III Championship, 6 p.m.

2017-2018 Results				
Date	Result			
N 3	Concordia-Wis. *	W 6-2		
N 4	MSOE * (15)	W 4-1		
N 10	Trine *	W 3-0		
N 11	Adrian * (2)	W 4-3/ot		
N 17	at UW-Eau Claire (14)	W 3-1		
N 18	at UW-Stevens Point (5)) W 2-1		
N 24	Manhattanville	T 2-2/ot		
N 25	Manhattanville	W 2-1/ot		
D 1	at Lawrence *	W 3-2		
D 2	at Marian *	W 4-1		
D 8	Augsburg (7)	W 3-1		
D 9	Augsburg (7)	W 4-0		
J 2	at MSOE	L 2-1		
J 5	at Lake Forest *	W 7-0		
J 6	at Aurora *	W 5-3		
J 12	Marian *	W 7-2		
J 13	Lawrence *	W 6-0		
J 19	at Northland *	L 5-4		
J 20	at St. Scholastica *	L 4-3		
J 26	at Adrian * (1)	L 3-2/ot		
J 27	at Trine *	W 5-1		
F 2	St. Scholastica *	W 4-1		
F 3	Northland *	W 5-0		
F 9	at Finlandia *	W 8-1		
F 10	Finlandia *	W 6-0		
F 16	Lawrence \$	W 3-1		
F 17	Lawrence \$	W 3-1		
F 24	Marian \$ (13)	W 3-0		
M 3	at Adrian \$ (1)	W 2-1/ot		
M 17	Augsburg & (11)	W 5-2		
M 23	vs. Colby ^	5:30 p.m.		
* - NC	CHA regular-season gan	ne; \$ - NCHA		
Harris	Cup Playoffs; & - NCA	AA Division III		
	ment - Quarterfinal, De			
	Division III Frozen Fou			
	Lake Placid, N.Y. Note:			
	rankings) by U.S. College	Hockey Online.		
All time	es Central.			

St. Norbert Quick Facts

Nickname:
Location:
Colors:Dartmouth Green & Old Gold
Founded:
Enrollment:
President:Brian Bruess
Athletics Director:Tim Bald
Conference: .Northern Collegiate Hockey Assn.
Facility: Cornerstone Community Center
Capacity:
Year Opened:
Dimensions:
All-Time Cornerstone Record: 245-30-13
Record Crowds: 2,210 (3/5/05 vs. Superior)
5,516 - Resch Center (2/4/06 vs. Stevens Point)
Head Coach:Tim Coghlin
Record at St. Norbert: 554-142-53 (25th year)
Associate Head Coach:Andy Brandt
Assistant Coaches:Tommy Cianflone
Kipp Karakas
First Season of Hockey:1988-89
Seasons of Hockey:30
All-Time Overall Record:590-217-54
All-Time NCHA Record: 291-77-32
NCHA Championships:
(1997-99,2002-08,10-12,14,16)
NCHA Playoffs Championships:14
(1998,99,2003-05,07-08,10-14,17-18)
NCAA Tournament Appearances:18
(1997-99,2002-08,10-14,16-18)
NCAA Frozen Four Appearances:12
(2003,04,06,07,08,10,11,12,14,16,17,18)
NCAA Championships:Four
(2008,11,12,14)
· ·

USCHO.com Division III Top 15 Poll #18 - March 5, 2018

Place	School (1st-place)	Pts.	Record	
1	St. Norbert (18)	298	24-4-1	
2	Adrian (2)	280	24-5	
3	Geneseo State	232	19-5-3	
4	UW-Stevens Point	231	20-5-3	
5	Hobart	213	18-5-5	
6	Salve Regina	180	20-5-2	
7	Univ. of New England	179	20-5-3	
8	Utica	160	21-5-1	
9	Trinity	128	19-6-2	
10	Oswego State	119	18-6-2	
11	Augsburg	72	18-9	
12	Norwich	64	19-7-2	
13	Nichols	62	17-8-3	
14	Marian	52	20-7-1	
15	Endicott	49	18-6-3	
Others receiving votes: Colby 25, UW-Eau				
Claire 23, Plymouth State 12, UMass-Boston 8,				
Babson 4, Buffalo State 3, Fitchburg State 3, St.				

John's 2, Curry 1.

The Series:

St. Norbert has never faced Colby or Salve Regina in men's ice hockey.

Fierce rivals for more than two decades, St. Norbert leads the series with UW-Stevens Point by a 48-21-6 margin in a series begun in the 1991-92 season. St. Norbert is 48-13-3 in the last 64 games against the Pointers after opening the series 0-8-3. St. Norbert is also 30-5-2 in the last 37 games in the series.

The Coaches:

St. Norbert coach Tim Coghlin (UW-Stevens Point, 1989) is 553-142-53 in his 25th season in De Pere. The Green Knights are 408-72-36 in the last 17-plus seasons. Coghlin's eight NCAA championship game appearances and four national championships are the second most in Division III history. Coghlin was the captain of UW-Stevens Point's first national championship team in 1989.

Colby coach Blaise MacDonald (RIT, 1985) is 62-70-20 in his sixth season in Waterville. MacDonald was 150-178-42 in 10 seasons at UMass-Lowell and 91-58-17 in five seasons at Niagara for an overall record of 303-306-79 in 21 seasons.

Salve Regina coach Zech Klann (UMass Amherst, 2007) is 21-5-2 in his first season in Newport.

UW-Stevens Point coach Tyler

Krueger (UW-Stevens Point, 2014) is 21-5-3 in his first season in Stevens Point.

NCAA Tournament Appearances:

St. Norbert is making its 18th overall NCAA Division Tournament appearance, all coming within in the last 22 seasons. The Green Knights are 29-13-1 all-time in NCAA competition, have reached 12 Frozen Fours, and have won 20 of their last 24 NCAA Tournament games. St. Norbert won national championships in 2008, 2011, 2012 and 2014 and was the national runner-up in 2004, 2006, 2010 and 2016. The Green Knights are just one of three programs in NCAA Division III history to have won consecutive national championships (UW-Stevens Point 1989-91 and Middlebury 1995-99 and 2004-06).

Colby is making its second NCAA Division III Tournament appearance and is paying its first visit to the Frozen Four. The Mules are 2-2 all-time in the tournament. Colby's only other NCAA Tournament appearance was 1996, when it was swept by Middlebury in a two-game quarterfinal series.

Like Colby, Salve Regina is making its second NCAA Division III Tournament appearance and first trip to the Frozen Four. The

St. Norbert vs. Ranked Teams in 2017-2018

St. Norbert is 9-1 against ranked teams this season - going 3-0 against Augsburg, 2-1 against Adrian and 1-0 against MSOE, UW-Eau Claire, UW-Stevens Point and Marian. St. Norbert is 138-53-18 against teams ranked in the USCHO.com Poll under Tim Coghlin. The Green Knights are 5-6 all-time against the No. 1-ranked team and are 8-7-1 all-time against the No. 2-ranked team. The Green Knights are 17-2 against nationally ranked foes over the last two seasons.

Date	Opponent	SNC Rank	Opp. Rank	Site	Score
11/4/17	MSOE	1	15	Н	W 4-1
11/11/17	Adrian	1	2	Н	W 4-3/ot
11/17/17	UW-Eau Claire	1	14	A	W 3-1
11/18/17	UW-Stevens Point	: 1	5	A	W 2-1
12/8/17	Augsburg	1	7	Η	W 3-1
12/9/17	Augsburg	1	7	Н	W 4-0
1/26/18	Adrian	2	1	A	L 3-2/ot
2/24/18	Marian	2	13	Н	W 3-0
3/3/18	Adrian	2	1	Α	W 2-1/ot
3/17/18	Augsburg	1	11	Н	W 5-2

Seahawks are 1-1 all-time in the NCAA Tournament. Salve Regina also qualified for the tournament in 2016

UW-Stevens Point is making its 14th NCAA Division III Tournament appearance and its 10th visit to the Frozen Four. The Pointers, who are 27-15-3 all-time in the tournament, won national titles in 1989, 1990, 1991, 1993 and 2016. Stevens Point is 9-0 all-time in national semifinal rounds.

About the Green Knights:

St. Norbert enters the Frozen Four 25-4-1 overall and ranked No. 1 in the USCHO.com Division III and D3hockey.com polls. The Green Knights advanced to their 12th NCAA Division III Frozen Four with a 5-2 win over Augsburg this past Saturday.

Senior forward Tanner Froese has 12 goals and 17 assists for a teamhigh 29 points. Sophomore forward Dominick Sacco has 10 goals and 16 assists for 26 points. Freshman forward Keegan Milligan has 12 goals along with 13 assists for 25 points, while freshman forward Peter Bates has 11 goals and 14 assists for 25 points. Junior forward Steven Phillips has nine goals and 11 assists for 20 points, while junior forward Riley Christensen has six goals and 14 assists for 20 points.

Junior goaltender T.J. Black is 25-3-1 with a 1.39 goals against average and .940 save percentage. Freshman

Ryan Bontorin is 0-1 with a 1.63 goals against average and .917 save percentage.

St. Norbert is 35-for-160 (21.9 percent) on the power play and is 112-for-122 (91.8 percent) on the penalty kill this season.

About the Mules:

Colby enters the Frozen Four with a 17-10-2 overall record. The Mules, who were the No. 6 seeding in the NESCAC playoffs after finishing league play 9-7-2, have won six consecutive games. Colby also topped the University of New England 4-2 in a NCAA first-round game on March 10 and followed up with a pulsating 2-1 win over SUNY-Geneseo in a national quarterfinal this past Saturday.

The Mules, who haven't played a home game since Feb. 11, are led in scoring by sophomore forward Kienan Scott's 11 goals and 15 assists for 26 points. Senior forward Phil Klitirinos has eight goals and 18 assists for 26 points, while senior forward Cam MacDonald has a team-high 15 goals with 10 assists for 25 points. Junior forward Nick O'Connor has 11 goals and 13 assists for 24 points. Freshman forward Justin Grillo, who scored the game-winning goal against Geneseo with 1.6 seconds remaining, has 11 goals and 13 assists for 24 points.

Senior goaltender Sean Lawrence is 16-7-2 with a 2.01 goals against

NCAA Championship Coaching Appearances

Only nine coaches in NCAA Division III history have coached in at least three NCAA Division III championship games/series since the start of the NCAA Division III Tournament in 1984. St. Norbert head coach Tim Coghlin ranks second all-time on the list with eight title game appearances, going 4-4 overall with two of the losses coming in overtime.

11	9 0	C
Title Games	Coach, School	Title Game Record
9	Bill Beaney, Middlebury	8-1
8	Tim Coghlin, St. Norbert	4-4
5	Mike McShane, Norwich	4-1
3	Mark Mazzoleni, UW-Stevens Point	3-0
3	Bob Emery, Plattsburgh State	2-1
3	Ed Gosek, Oswego State	1-2
3	Joe Baldarotta, UW-Stevens Point	1-2
3	Chris Brooks, UW-Stevens Point	1-2
3	Steve Nelson, UW-Superior	0-3

Head Coach Tim Coghlin

Education: Bachelor's degree in communications at UW-Stevens Point (1989); master's degree in education at UW-Stevens Point (1995).

Playing Experience: Four-year letterman at UW-Stevens Point (1986-89); Milwaukee Admirals (1989); Fife Flyers, British Premier League (1991).



Coaching Experience: Assistant coach at UW-Stevens Point (1991-93); head coach at St. Norbert (May 26, 1993 to present).

Accolades: NCAA Division III Coach of the Year - 2008 & 2011. NCHA Coach of the Year - 1998, 2002, 2005, 2006, 2008, 2010, 2016.

Player Accolades: 4 Sid Watson Award winners; 36 All-Americans; 79 first-team All-NCHA selections; 120 Academic All-NCHA honorees.

Coghlin's Head Coaching Record

Cogn	llin's He	ead Coa	ching	Kecora
Year	Overall	NCHA	Place	NCAA
1993-94	10-9-1	n/a	n/a	
1994-95	9-14-4	5-12-3	6th	
1995-96	12-13-3	10-8-2	4th	
1996-97	21-9-1	16-4-0	1st	Quarters
1997-98	27-6-0	17-3-0	1st	Quarters
1998-99	25-5-3	12-2-2	1st	Quarters
1999-2000) 22-5-2	10-3-1	2nd	
2000-01	18-8-3	9-4-1	3rd	
2001-02	23-5-3	12-0-2	1st	Quarters
2002-03	27-2-2	12-1-1	1st	Semis
2003-04	27-3-2	11-2-1	1st	Runner-Up
2004-05	24-3-3	12-0-2	1st	Quarters
2005-06	25-5-2	10-2-2	1st	Runner-Up
2006-07	25-4-2	10-3-1	T1st	Semis
2007-08	27-1-4	10-0-4	1st	Champion
2008-09	19-8-1	8-5-1	4th	-
2009-10	24-4-3	14-2-2	1st	Runner-Up
2010-11	25-4-1	14-3-1	1st	Champion
2011-12	21-5-5	10-4-2	1st	Champion
2012-13	23-6-1	13-4-1	2nd	Quarters
2013-14	28-3-1	16-2-0	1st	Champion
2014-15	20-6-2	13-4-1	2nd	-
2015-16	25-4-2	17-2-1	T1st	Runner-Up
2016-17	22-6-1	15-4-1	2nd	Semis
2017-18	25-4-1	15-3-0	2nd	
Totals	554-142-53	291-77-32		

D3hockey.com Division III Top 15 Poll #18 - March 5, 2018

Place School (1st-place)		Pts.	Record			
1	St. Norbert (20)	300	24-4-1			
2	Adrian	279	24-5			
3	Hobart	249	18-5-5			
4	UW-Stevens Point	240	20-5-3			
5	Geneseo State	207	18-5-3			
6	Salve Regina	195	20-5-2			
7	Utica	168	21-5-1			
8	Univ. of New England	155	20-5-3			
9	Trinity	144	19-6-2			
10	Oswego State	108	18-6-2			
11	Nichols	78	17-8-3			
12	Marian	75	20-7-1			
13	Norwich	56	19-7-2			
14	Augsburg	41	18-9			
15	15 UW-Eau Claire 31 17-10-1					
	Others receiving votes: Endicott 28, Colby 14, New England					
College 9, Fitchburg State 9, Plymouth State 7, Buffalo State 7.						

St. Norbert College Hockey The Last Time It Happened

Weekend Sweep at St. Norbert:

By SNC: Feb. 16-17, 2018 - vs. Lawrence (3-1, 3-1)

By Opponent: Dec. 1-2, 2000 - vs. Norwich/Middlebury (5-2, 1-0)

Weekend Sweep on the Road (both games must be true road games):

By SNC: Jan. 5-6, 2018 - at Lake Forest/Aurora (7-0, 5-3)

By Opponent: Jan. 19-20, 2018 - at Northland/St. Scholastica (5-4, 4-3)

Overtime:

SNC won: March 3, 2018 - at Adrian (2-1) SNC lost: Jan. 26, 2018 - at Adrian (2-3)

SNC tied: Nov. 24, 2017 - Manhattanville (2-2)

Shutout:

By SNC: Feb. 24, 2018 - Marian (3-0) - SNC goalie: T.J. Black

By Opponent: Jan. 28, 2017 - at Concordia-Wis. (3-0) - CUW goalie: Nick Malvin

Shutout in a NCHA Game:

By SNC: Feb. 10, 2018 - Finlandia (6-0) - SNC goalies: Black, Bontorin, O'Hara By Opponent: Jan. 28, 2017 - at Concordia-Wis. (3-0) - CUW goalie: Nick Malvin

Win trailing after two periods:

By SNC: March 3, 2018 - at Adrian (W 2-1/ot) - trailed 1-0 By Opponent: Jan. 26, 2018 - at Adrian (L 3-2/ot) - led 2-1

Scored 10 or more goals:

By SNC: Nov. 8, 2014 - Finlandia (12-0)

By Opponent: Feb. 27, 1993 - at Augsburg (13-2)

Team scored five or more goals in a period:

By SNC: Feb. 10, 2018 - Finlandia (first period, six goals, W 6-0)

By Opponent: Nov. 12, 2011 - UW-River Falls (third period, five goals, T 5-5)

Team recorded 50 or more shots on goal:

By SNC: Dec. 2, 2016 - at Lawrence (50 shots)

By Opponent: Mar. 20, 2010 - vs. Norwich (72 shots) - 2 OT

Hat Trick:

By SNC: Jan. 5, 2018 - Keegan Milligan at Lake Forest

By Opponent: Oct. 28, 2011 - Kyle Heck, UW-Stevens Point

SNC player scored four goals:

Jan. 5, 2018 - Keegan Milligan at Lake Forest

SNC player scored five points:

Feb. 11, 2017 - Noah Nelson (2-5-7) and Steven Phillips (3-3-6) vs. St. Scholastica

SNC player scored five assists:

Feb. 11, 2017 - Noah Nelson vs. St. Scholastica

Shorthanded Goal:

By SNC: Nov. 3, 2017 - Sean Campbell vs. St. Scholastica (W 4-1)

By Opponent: Jan. 12, 2018 - Jake Howie, Marian (W 7-2)

Goaltender Assist:

By SNC: Jan. 27, 2018 - T.J. Black at Trine (W 5-1)

By Opponent: Nov. 23, 2013 - Corey Koop, UW-Stout (W 4-2)

Successful Penalty Shot:

By SNC: Feb. 19, 2016 - Michael Hill vs. MSOE (W 4-0)

By Opponent: March 7, 2015 - Kyle Brothers, Adrian (L 4-2)

average and .941 save percentage. Lawrence has made at least 30 saves in each of his last nine games. Sophomore Andrew Trout is the backup and is 1-3 with a 4.02 goals against average and .869 save percentage.

Colby is 21-for-112 (18.8 percent) on the power play and is 70-for-86 (81.4 percent) on the penalty kill this season.

About the Seahawks:

Salve Regina enters the Frozen Four at 21-5-2 overall and ranked No. 6 in both the USCHO.com and D3hockey.com polls. The Seahawks advanced to the Frozen Four with a 4-3 win over Nichols this past Saturday in the NCAA quarterfinals.

Sophomore forward Jack Billings has 19 goals and 26 assists for 45 points, while freshman forward Danny Eruzione has 10 goals and 25 assists for 35 points. Sophomore defenseman Vincenzo Renda has two goals and 20 assiss for 22 points. Senior forward Colin Clapton has 13 goals and eight assists for 21 points, while freshman forward Erik Udahl has 12 goals and nine assists for 21 points.

Junior goaltender Blake Wojtala is 19-5-2 with a 2.07 goals against average and .933 save percentage. Freshman Ulysses Lalor is 2-0 with a 1.96 goals against average and .918 save percentage.

Salve Regina is 28-for-143 (19.6 percent) on the power play and is 115-for-137 (83.9 percent) on the penalty kill this season.

About the Pointers:

UW-Stevens Point enters the Frozen Four 21-5-3 overall and ranked No. 4 in the USCHO.com and D3hockey.com polls. The Pointers won their national quarter-final over No. 2-ranked Adrian 5-2 on the road this past Saturday.

Junior forward Tanner Karty leads all players in the Frozen Four in scoring with 22 goals and 26 assists for 48 points. Senior forward Willem Nong-Lambert has 11 goals and 23 assists for 34 points.

St. Norbert NCAA History Date 3/14/97 3/15/97 3/13/98 3/14/98 3/12/99 3/13/99 3/9/02 Result W 2-0 L 4-1 W 3-1 L 2-1 W 4-2 Opponent UW-Superior UW-Superior UW-Stevens Point UW-Stevens Point H H Middlebury W 4-2 L 6-3 T 4-4/OT L 4-2 W 5-2 L 6-3 W 3-0 W 4-1 Middlebury 3/13/99 3/9/02 3/10/02 3/15/03 3/21/03 3/13/04 3/19/04 3/12/05 3/11/06 3/18/06 UW-Superior UW-Superior UW-River Falls Н H Norwich UW-River Falls Plattsburgh State AHNNHH H Middlebury L 1-0/OT St. Thomas UW-Superior L 3-2 W 8-2 W 8-2 W 5-4/OT L 3-0 W 4-1 L 4-3/OT W 2-1/OT W 2-0 W 2-0 Hobart NNHNHNNHH 3/18/06 3/19/06 3/10/07 3/17/07 3/15/08 3/22/08 3/23/08 Middlebury Bethel Oswego State St. Thomas Norwich Plattsburgh State 3/10/10 3/13/10 3/19/10 W 4-3 W 3-1 W 4-3 Adrian Gustavus Adolphus Oswego State Norwich NNHNNH W 4-3 L 2-1/2 OT W 4-0 W 3-2 W 4-3 W 3-1 W 4-1 3/20/10 3/12/11 3/25/11 3/26/11 3/7/12 3/10/12 3/16/12 3/15/14 3/21/14 3/21/14 3/25/16 Hamline Norwich Adrian St. Thomas Gustavus Adolphus H N H H N H N H N H Norwich W 4-1 L 3-1 W 7-2 W 6-2 W 3-1 W 6-1 Oswego State UW-Eau Claire Adrian Geneseo State **UW-Stevens Point** Augsburg UMass-Boston W 8-7/2 OT L 5-1 3/26/16 **UW-Stevens Point** Augsburg Trinity W 4-3/OT 3/18/17 3/24/17 3/17/18

3/17/18 Augsburg **Record:** 29-13-1

Freshman forward Colin Raver has nine goals and 16 assists for 25 points, while sophomore forward Luke McElhenie has 14 goals and 10 assists for 24 points. Sophomore forward Logan Fredericks has six goals and 16 assists for 22 points.

Senior goaltender Max Milosek is 17-5-3 with a 1.86 goals against average and .926 save percentage. Freshman Connor Ryckman is 4-0 with a 2.24 goals against average and .907 save percentage.

Stevens Point is 29-for-146 (23.0 percent) on the power play and is 111-for-126 (88.1 percent) on the penalty kill this season.

D is for Defense:

St. Norbert enters the NCAA Tournament with the No. 1-rated defense in Division III, allowing just 1.40 goals per game.

Only three times in Division III history has a team had a scoring defense for the season under 1.45 goals per game. St. Norbert holds the Division III record at 1.34 in 2007-08. Norwich had a 1.39 mark in 2009-10, while St. Norbert had a 1.44 ledger in 2013-14.

The Green Knights have led the Division III in scoring defense five times (2007, 2008, 2011, 2014 and 2017).

St. Norbert also boasts the nation's top penalty kill at 91.8 per-

St. Norbert has outscored its opponents 44-8 during its 10-game winning streak and has allowed more than one goal just once during that stretch.

Black Bullets:

St. Norbert junior goaltender T.J. Black enters the Frozen Four is second in Division III in goals against average at 1.37 and is third in save percentage at .941.

Black has also tied a St. Norbert season record for goaltender wins at 25. Black matched Kyle Jones' 25 wins in the 2006-07 season.

Black also has 12 career shutouts, which is third-most in school history. Jones had 25 from 2005-08, while David Jacobson posted 20 white-

Annual NCAA Division III Ice Hockey Champions

Year	Champion	Second	Third	Fourth	Site
2017	Norwich	Trinity	(Adrian/St. Norbert		Utica, N.Y.
2016	UW-Stevens Point	St. Norbert	(Geneseo State/UMa		Lake Placid, N.Y.
2015	Trinity	UW-Stevens Point	(Adrian/Amherst)		Minneapolis, Minn.
2014	St. Norbert	UW-Stevens Point	(Geneseo State/Oswo	ego State)	Lewiston, Maine
2013	UW-Eau Claire	Oswego State	(Utica/Norwich)	-8	Lake Placid, N.Y.
2012	St. Norbert	Oswego State	(Norwich/Amherst)		Lake Placid, N.Y.
2011	St. Norbert	Adrian	(Norwich/Oswego S	tate)	Minneapolis, Minn.
2010	Norwich	St. Norbert	(Plattsburgh State/O	Swego State)	Lake Placid, N.Y.
2009	Neumann	Gustavus Adolphus	(Plattsburgh State/O (Hobart/UW-Stout)		Lake Placid, N.Y.
2008	St. Norbert	Plattsburgh State	(Norwich/Elmira)		Lake Placid, N.Y.
2007	Oswego State	Middlebury	(St. Norbert/Manhat	ttanville)	Superior, Wis.
2006	Middlebury	St. Norbert	(Elmira/Hobart)	,	Elmira, N.Y.
2005	Middlebury	St. Thomas	(New England Colle	ege/Trinity)	Middlebury, Vt.
2004	Middlebury	St. Norbert	(Norwich/Plattsburg	gh State)	Northfield, Vt.
2003	Norwich	Oswego State	(St. Norbert/Middle	bury)	Northfield, Vt.
2002	UW-Superior	Norwich	(Plattsburgh State/M	lidďlebury)	Middlebury, Vt.
2001	Plattsburgh State	RIT	ÙW-Superior	ƯُW-River Falls	Rochester, N.Y.
2000	Norwich	St. Thomas	Plattsburgh State	UW-Superior	Superior, Wis.
1999	Middlebury	UW-Superior	Norwich	RIT ¹	Northfield, Vt.
1998	Middlebury	UW-Stevens Point	Plattsburgh State	Augsburg	Plattsburgh, N.Y.
1997	Middlebury	UW-Superior	St. John's	Norwich	Middlebury, Vt.
1996	Middlebury	RIT	UW-River Falls	UW-Superior	River Falls, Wis.
1995	Middlebury	Fredonia State	UW-River Falls	UW-Superior	Middlebury, Vt.
1994	UW-River Falls	UW-Superior	Fredonia State	Salem State	Superior, Wis.
1993	UW-Stevens Point	UW-River Falls	Elmira	Plattsburgh State	Maplewood, Minn.
1992	Plattsburgh State	UW-Stevens Point	Salem State	UW-Superior	Plattsburgh, N.Y.
1991	UW-Stevens Point	MSU-Mankato	Babson	Elmira	Elmira, N.Y.
1990	UW-Stevens Point	Plattsburgh State	(Babson/MSU-Mank		Stevens Point, Wis.
1989	UW-Stevens Point	RIT	(Babson/Bemidji Sta	te)	Rochester, N.Y.
1988	UW-River Falls	Elmira	(Babson/Bemidji Sta	te)	Elmira, N.Y.
1987	Plattsburgh State*	Oswego State	St. Cloud State	Bemidji State	Plattsburgh, N.Y.
1986	Bemidji State	Plattsburgh State*	RIT	MSU-Mankato	Bemidji, Minn.
1985	RIT	Bemidji Štate	Union	Plattsburgh State	Schenectady, N.Y.
1984	Babson	Union	RIT	Augsburg	Rochester, N.Y.
r - Resu	ilt vacated by NCAA Co	ommittee on Infractions			

Freshmen Fodder:

St. Norbert has benefitted this season from its 10-member freshmen class. Four of the Green Knights' top eight scorers this season have been freshmen.

Forward Keegan Milligan has 12 goals and 13 assists for 25 points, while forward Peter Bates has 11 goals and 14 assists for 25 points. Bates also has five power-play goals and five game-winning goals.

Forward Timmy Nicksic has six goals and 12 assists for 18 points, with goals in each of this last two games. Defenseman Luke Davison is the Green Knights' top scoring blueliner this season at five goals and 13 assists for 18 points.

St. Norbert's four freshmen in the top eight in scoring are the most of any team in the Frozen Four.

Tourney Tidbits:

St. Norbert enters this year's Frozen Four with a glittering 20-4 record in its last 24 NCAA Tournament games. The stretch covers its last eight NCAA Tournament appearances dating back to 2008.

The Green Knights went 3-0 in 2008, 2011 and 2014 en route to winning NCAA Division III national championships all three years. St. Norbert was 3-1 during the 2010 tournament, losing 2-1 in double overtime to Norwich in the national

title game. St. Norbert went 4-0 in 2012 to win its third national title.

St. Norbert is 29-13-1 all-time in the tournament. The Green Knights' 29 NCAA Tournament wins are tied with Norwich for second-most all-time in the 35-year history of the tournament. Middlebury is 34-7-2 all-time in 14 appearances for the most wins in tournament annals.

Coghlin Count:

St. Norbert head coach Tim Coghlin owns a record of 554-142-53 in his 25th season. Coghlin is in 18th place all-time in wins for NCAA men's ice hockey coaches across all divisions.

Coghlin's 554 wins is now one win shy of 17th place, trailing legendary Michigan Tech coach John MacInnes' 555-295-39 mark from 1957-82. MacInnes' win total was the most in college hockey history at the time of his retirement.

Coghlin is also only the seventh coach in college hockey history to be at least 400 games over .500. Coghlin joins Jerry York (primarily Boston College), Ron Mason (primarily Michigan State), Jack Parker (Boston Univ.), Red Berenson (Michigan), Bob Peters (Bemidji State) and Bob Emery (Plattsburgh State) as those who reached that plateau.

The 2017-18 season marks the 11th time Coghlin has led the Green Knights to at least 25 wins in a sea-

All-Time NCAA Division III Tournament Wins

St. Norbert enters the 2018 NCAA Division III Frozen Four having amassed the second-most wins in NCAA Tournament play in the 35-year history of the tournament. The Green Knights have totaled 29 wins in NCAA play, which trails only Middlebury's 34 for the most in tournament history. Teams with at least 20 NCAA Tournament wins are listed below.

School	Tournament Record	Appearances
Middlebury	34-7-2	14
St. Norbert	29-13-1	18
Norwich	29-14-2	17
UW-Stevens Point	27-15-3	14
UW-Superior	23-17-3	13
Plattsburgh State	22-22-8	22
RIT	22-15-4	12
UW-River Falls	22-12	11

St. Norbert Numbers

SNC SPECIAL TEAMS

Here's a game-by-game look at St.

Norbert's special teams this season:

Power Play Penalty Kill

_	1 Owel I lay	I chaity Kill
Game	G-Ch	Kills-Ch
Concordia-Wis.	2-7	6-7
MSOE	3-6	5-5
Trine	2-4	4-4
Adrian	2-7	4-5
at UW-Eau Claire	0-3	3-3
at UW-Stevens Point	0-6	1-1
Manhattanville	2-4	2-3
Manhattanville	1-2	2-2 3-5
at Lawrence	0-7	3-5
at Marian	3-10	3-4
Augsburg	0-6	2-3
Augsburg	1-5	8-8
at MSOE	0-3	2-2
at Lake Forest	3-7	6-6
at Aurora	3-7	7-7
Marian	3-7	3-3
Lawrence	1-7	7-7
at Northland	0-6	4-4
at St. Scholastica	0-3	2-3
at Adrian	0-4	5-5
at Trine	1-7	3-3
St. Scholastica	1-4	4-4
Northland	1-4	4-4
at Finlandia	1-3	3-3
Finlandia	1-4	1-1
Lawrence	1-5	3-4
Lawrence	1-4	4-5
Marian	0-10	6-6
at Adrian	1-5	3-3
Augsburg	1-3	2-2
Total	35-160	112-122
	21.9%	91.8%

SNC SCORING STREAKS

Player	Length	Dates	G-A-P
Bates	6	1/5-1/20	5-2-7
Froese	6	1/5-1/20	2-7-9
Froese	6	11/3-11/11	3-7-10
Karakas	6	2/2-2/17	2-6-8
Phillips	6	1/27-2/16	3-4-7
Bates	5	2/2-2/16	2-5-7
Campbell	5	1/27-2/10	1-6-7
l Nicksic	5	1/5-1/19	2-5-7
Phillips	5	1/6-1/20	2-3-5
Sacco	5	1/26-2/9	3-3-6
Sacco	5	1/5-1/19	1-4-5
Bates	6 6 6 5 5 5 5 5 5 4	11/3-11/11	2-5-7
Christensen	4	1/26-2/3	2-3-5
Christensen	4	11/3-11/11	0-7-7
Davison	4	11/11-11/24	2-2-4
Froese	4	2/3-2/16	3-2-5
LeSage	4	2/17-present	0-5-5
LleSage	4	12/2-1/13	2-5-7
Milligan	4	1/5-1/13	5-3-8
Pung	4	2/2-2/10	1-4-5
Pung	4	1/13-1/26	2-2-4
Pung	4	11/3-11/11	4-0-4
l Sacco	4	11/3-11/11	1-3-4
Uchyn	4	1/2-1/12	1-4-5
Uchyn	4	11/24-12/2	2-2-4
Andrews	3	1/12-1/19	0-3-3
Black	3	2/2-2/10	2-2-4
Black	3	1/12-1/19	4-0-4
Campbell	3	1/13-1/20	0-3-3
Christensen	3	11/24-12/1	1-2-3
Davison	3	2/9-2/16	1-6-7
Davison	3	1/5-1/12	2-3-5
Nicksic	4 3 3 3 3 3 3 3 3 3 3 3 3 3 3 3 3 3 3 3	2/24-present	2-2-4
Milligan	3	11/10-11/17	1-2-3
Phillips	3	2/24-present	1-2-3
Yates 1		1/26-2/9	2-4-6
Bold denotes	s current s	treak.	

son. According to available records, only two other coaches in Division III history have at least six such seasons. Norwich's Mike McShane has seven, while Emery has six.

Coghlin also has 29 NCAA Division III Tournament victories, which is second-most all-time. Only Middlebury's Bill Beaney possesses more with 33.

Steady Study:

St. Norbert coach Tim Coghlin has directed the Green Knights to 22 consecutive seasons with at least 18 wins, dating back to the 1996-97 season. That streak is the longest such record in NCAA Division III hockey history.

Coghlin is one of five coaches in Division III hockey history have posted at least 11 consecutive seasons with at least 18 wins.

Plattsburgh State's Bob Emery had 17 consecutive seasons reaching the 18-win plateau from 1990 to 2006. Middlebury's Bill Beaney had 15 consecutive seasons with at least 18 wins from 1995 to 2010.

Oswego State coach Ed Gosek had a 12-season streak with at least 18 wins begun in 2004 snapped in 2016 with a 14-11-2 overall record. St. Thomas' Terry Skrypek had 11 consecutive seasons at the 18-win mark from 1988 to 1998.

Overtime Observations:

St. Norbert's 2-1 overtime win over Adrian to win the NCHA Harris Cup Playoffs on March 3 was its third overtime triumph this season.

This season marks the fourth time the Green Knights have won at least two overtime games in one year. St. Norbert won a record four overtime games in 2007-08, followed by three wins this season. The Green Knights won two each in 1995-96 and in 2013-14. The 2008 and 2014 seasons were national championship years.

St. Norbert is now 24-13-47 all-time in overtime games. The Green Knights have won nine of their last 10 overtime games not ending in a tie, the only blemish a 3-2 loss to Adrian on Jan. 26, 2018.

WIAC Wisdom:

St. Norbert could face Wisconsin Intercollegiate Athletic Conference member UW-Stevens Point this weekend if both teams advance to the national championship game.

Since the 2002-03 season, the first year the Green Knights advanced to the NCAA Division III Frozen Four, St. Norbert is 139-24-17 against the WIAC schools. In program history, St. Norbert is 214-77-29 all-time against the WIAC.

Since 2002-03, St. Norbert is 33-5-2 against UW-Stevens Point, 34-4-2 against UW-Eau Claire, 26-5-1 against UW-River Falls, 22-5-3 against UW-Stout and 23-5-8 against UW-Superior.

Eastern Eavesdroppings:

St. Norbert is 32-19-6 all-time against East Region opponents. The Green Knights played at least one game a season against an eastern foe for 18 years before not facing one in 2012-13 as well as 2013-14 until beating Geneseo State 6-2 on March 21, 2014 at the NCAA Division III Frozen Four. St. Norbert then resumed facing an East Region foe with home-and-home series with

Buffalo State in 2014-15 and 2015-16. The Green Knights went 2-1-1 in a home-and-home series Manhattanville in 2016-17 and 2017-18.

St. Norbert is 21-11-4 all-time on East Region ice, which includes five neutral-site visits to the Frozen Four in 2008, 2010 and 2012 in Lake Placid, N.Y., in 2014 to Lewiston, Maine, and in 2017 to Utica, N.Y.

The Green Knights are 15-8-3 all-time in the State of New York. The record includes four visits to the Frozen Four at Herb Brooks Arena in Lake Placid and one Frozen Four trip each to First Arena in Elmira and Memorial Auditorium in Utica. St. Norbert is 6-2 all-time at Herb Brooks Arena.

The Green Knights are 14-3-2 alltime against the State University of New York Athletic Conference, including a 2-0 mark against Plattsburgh State, 1-0 against Geneseo State and a 2-2 ledger against Oswego State. St. Norbert is 4-1-1 all-time against Fredonia State and 5-0-1 against Buffalo State.

St. Norbert is 7-6-3 all-time against the United Collegiate Hockey Conference (formerly known as the ECAC West) opposition (including games against now-Division I RIT and Mercyhurst), and is 3-6 all-time against the NESCAC (2-4 vs. Middlebury, 1-0 vs. Amherst, 0-1 vs. Trinity and Williams).

The Green Knights are 2-0 all-time against the ECAC Northeast, also beating Fitchburg State in the 1994-95 season.

St. Norbert is 5-3 against the New England Hockey Conference (formerly

Most NCAA Division III Frozen Four Appearances

Only nine programs have skated in at least six NCAA Division III Frozen Fours since the start of the NCAA Division III Tournament in 1984. Two of those nine will be participating this weekend in the 2017 Frozen Four in Utica, N.Y., with St. Norbert (12) and UW-Stevens Point (10) playing in the tournament. Those two schools have accounted for nine national championships, with St. Norbert winning four and UW-Stevens Point five. By contrast, Salve Regina and Colby are both making its first Frozen Four appearance.

Frozen Fours	School	Years in Frozen Four (years in bold indicate national titles)
12	St. Norbert	2003-04-06-07- 08 -10- 11 - 12-14 -16-17-18
12	Norwich	1997-99- 2000 -02 -03 -04-08 -10- 11-12-13 -17
11	Middlebury	1995-96-97-98-99- 2002-03 -04-05-06 -07
11	Plattsburgh State	1985-90- 92 -93-98-2000- 01 -02-04-08-10
10	UW-Stevens Point	1989-90-91 -92 -93 -98-2014-15 -16 -18
9	UW-Superior	1992-94-95-96-97-99-2000-01- 02
8	Oswego State	1987-2003 -07 -10-11-12-13-14
7	RIT	1984-85-86-89-96-99-2001
6	UW-River Falls	1988 -93 -94 -95-96-2001

known as ECAC East), going 3-3 against Norwich and 1-0 against UMass-Boston and Southern Maine.

Poll Position:

St. Norbert has been ranked in the USCHO.com Division III Poll for 302 consecutive polls. The Green Knights have been ranked in 340 of 346 polls conducted since its inception at the start of the 1998-99 season - the most of any school in Division III.

During the 302-week stretch of being ranked, St. Norbert has been No. 1 for 97 weeks - ahead of Norwich's 85 for most all-time. St. Norbert was rated No. 1 in the 2003, 2004, 2005, 2007, 2008, 2011, 2012 and 2014 final polls. The Green Knights are 130-26-9 all-time when ranked No. 1 in the USCHO.com Poll.

St. Norbert is 138-53-18 against teams ranked in the USCHO.com Poll under Tim Coghlin. The Green Knights are 5-6 all-time against the No. 1-ranked team and are 8-7-1 all-time when playing the No. 2-ranked team.

St. Norbert is 9-1 against teams ranked in the USCHO.com Poll this season (see info box on Page 2).

Tough After Two:

St. Norbert had an 83-game unbeaten streak when leading after two periods snapped in a 3-2 overtime loss to Adrian on Jan. 26. The Green Knights were 81-0-2 since the semester break of the 2013-14 season when leading after two periods.

Under Tim Coghlin, St. Norbert is an astounding 288-2-3 at home when up after two periods.

St. Norbert had a home unbeaten streak when leading after two periods

of 200 games (197-0-3) before it was snapped by UW-Stout in a 4-3 overtime loss on Feb. 7, 2009. The Green Knights also lost 5-4 to Lawrence on Dec. 7, 2013 when leading after two periods.

At home, St. Norbert is 306-3-4 in school history when leading after two periods. The Green Knights' lone other loss when up after two periods on their own ice came on Nov. 18, 1989 in a 3-1 loss to Augsburg when St. Norbert lost a 1-0 lead.

Gimme Five:

St. Norbert saw a 273-game unbeaten streak when scoring at least five goals spanning nearly 19 years end in a 6-5 loss to UW-Stevens Point on Jan. 3, 2015. The Green Knights were 266-0-7 when scoring five goals since a 7-5 loss to Bemidji State in De Pere on Jan. 12, 1996.

The Green Knights are 33-0 since that loss to Stevens Point, making them 299-1-7 over their last 307 games when scoring at least five goals in a game.

St. Norbert is 6-29-6 in its last 41 games when allowing five goals or more dating back to the 1996-97 season. The last such win came in a wild 8-7 double-overtime win over UMass-Boston on March 25, 2016 at the NCAA Division III Frozen Four in Lake Placid, N.Y.

The Green Knights have allowed five goals just 28 times in their last 491 games.

St. Norbert has never allowed 10 goals in a game during Tim Coghlin's 745-game tenure.

Western Wonders:

The Northern Collegiate Hockey

Association placed a representative in the NCAA Division III championship game 22 out of a possible 34 times. St. Norbert has made eight title game appearances, coming in 2004, 2006, 2008, 2010, 2011, 2012, 2014 and 2016.

Bemidji State did it twice (1985-86), UW-River Falls three times (1988, '93, '94), UW-Stevens Point six times (1989-93, '98), Mankato State once (1991), UW-Superior four times (1994, '97, '99, 2002) and UW-Eau Claire once (2013). NCHA teams have squared off for the national championship three times (1991 - Stevens Point vs. Mankato State, 1993 - Stevens Point vs. River Falls, 1994 - River Falls vs. Superior).

UW-Stevens Point (1989, '90, '91, '93), UW-River Falls (1988, '94), Bemidji State (1986), UW-Superior (2002), St. Norbert (2008, '11, '12, '14) and UW-Eau Claire (2013) have all won Division III national titles while playing under the NCHA banner.

In 35 NCAA Division III Frozen Fours, the NCHA has placed a team among the final four 33 years - the most of any league. The NCHA did not advance a team through to the Frozen Four in 1984 and 2005. River Falls lost to Union in the 1984 quarterfinals and St. Norbert lost to St. Thomas in the 2005 quarterfinals.

St. Norbert's 4-3 win over Adrian in the 2011 national championship game marked the first All-West Region final since 1994, when UW-River Falls beat UW-Superior 6-4 for the title. St. Norbert also defeated UW-Stevens Point 3-1 for the 2014 national title before the Pointers returned the favor with a 5-1 win over the Green Knights in 2016 in Lake Placid, N.Y.

St. Norbert at Herb Brooks Arena

St. Norbert is making its fifth appearance in a NCAA Division III Frozen Four at historic Herb Brooks Arena in Lake Placid, N.Y. The Green Knights are the first team to play in five Frozen Fours in Lake Placid, advancing in 2008, 2010, 2012, 2016 and 2018. St. Norbert did not advance to Lake Placid, missing the NCAA tournament altogether in 2009 and losing in the quarterfinals to eventual champion UW-Eau Claire in 2009. Below are the eight games St. Norbert has played in Lake Placid.

Date	Opponent	Score	Noteworthy
3/22/08	Norwich	W 3-0	First shutout win for St. Norbert at a Frozen Four
3/23/08	Plattsburgh State	W 2-0	St. Norbert wins first title as first team to pitch two shutouts at a FF
3/19/10	Oswego State	W 4-3	Cody Keefer's breakaway goal with 39 seconds left the difference
3/20/10	Norwich	L 2-1/2 ot	Green Knights fall in title game despite B.J. O'Brien's 70 saves
3/16/12	Norwich	W 4-1	St. Norbert's first-ever win over a No. 1-ranked opponent
3/17/12	Oswego State	W 4-1	Cody Keefer's hat trick lifts Green Knights to third championship
3/25/16	UMass-Boston	W 8-7/2 ot	Noah Nelson's overtime goal caps off wild national semifinal
3/26/16	UW-Stevens Point	L 5-1	UWSP scores late in second period to pull away from 2-1 lead
ı			

2017-2018 St. Norbert Hockey Game Summaries

Game #1 (Nov. 3)	Game #6 (Nov. 18)	Game #11 (Dec. 8)
Cornerstone Community Center (811)	K.B. Willett Arena (1,362)	Cornerstone Community Center (768)
No. 1 St. Norbert 6, Concordia-Wis. 2	No. 1 St. Norbert 2, No. 5 UW-Stevens Point 1	No. 1 St. Norbert 3, No. 7 Augsburg 1
CUW 0 1 1 - 2	SN 0 2 0 - 2 SP 0 0 1 - 1	AUG 0 1 0 - 1
SN 1 2 3 - 6 1st: SN - Uchyn 1 (Milligan, Christensen), 16:20	SP 0 0 1 - 1 1st: no scoring	SN 0 0 3 - 3 1st: no scoring
2nd: SN - Milligan 1 (Christensen, LeSage), PPG, 1:40	2nd: SN - Froese 3 (Pung, Davison), 0:21	2nd: AUG - Flynn 7 (Hesse, Pernhem), PPG, 2:56
CUW - Hahn 1 (Ferner, Garvey), PPG, 8:53	SN - Karakas 1 (Yates, Andrews), 12:05	3rd: SN - Yates 2 (Karakas, Johansson), 5:42
SN - Phillips 1 (Karakas), SHG, 16:40	3rd: SP - Nong-Lambert 2 (Karty, Raver), 3:19	SN - Andrews 1 (Sacco, Pung), 8:24
3rd: CUW - Garvey 2 (Gauld, Ferner), SHG, 2:42 SN - Pung 1 (Sacco, Froese), PPG, 3:13	Penalties: SN 1-2, SP 6-12 Power Play: SN 0-6, SP 0-1	SN - Froese 5 (Sacco), 10:44 Penalties: AUG 7-14, SN 4-8
SN - LeSage 1 (Christensen, Rygus), 5:40	Saves: Black (SN) 9-12-9 - 30 (60:00)	Power Play: AUG 1-3, SN 0-6
SN - K. Black 1 (Froese, Bates), 7:40	Milosek (SP) 11-9-10 - 30 (58:23)	Saves: Schmit (AUG) 11-13-8 - 32 (58:12)
Penalties: CUW 7-14, SN 7-14	C #7 (N 04)	Black (SN) 7-11-6 - 24 (60:00)
Power Play: CUW 1-7, SN 2-7 Saves: Malvin (CUW) 8-2-1 - 11 (47:40)	Game #7 (Nov. 24) Cornerstone Community Center (870)	Game #12 (Dec. 9)
Romanuik (CUW) x-x-5 - 5 (12:20)	No. 1 St. Norbert 2, Manhattanville 2 (OT)	Cornerstone Community Center (865)
Black (SN) 1-4-7 - 12 (60:00)	MC 1 1 0 0 - 2	No. 1 St. Norbert 4, No. 7 Augsburg 0
Game #2 (Nov. 4)	SN 0 0 2 0 - 2 1st: MC - Berglund 3 (Garbenius, Lippa), PPG, 12:02	AUG 0 0 0 - 0 SN 1 2 1 - 4
Cornerstone Community Center (933)	1st: MC - Berglund 3 (Garbenius, Lippa), PPG, 12:02 2nd: MC - Lippa 5 (Berglund), 10:21	1st: SN - Christensen 2 (Rygus, Milligan), 17:26
No. 1 St. Norbert 4, No. 15 MSOE 1	3rd: SN - Uchyn 3 (Milligan, LeSage), PPG, 2:06	2nd: SN - Christensen 3 (unassisted), 7:46
MSOE 0 0 1 - 1	SN - Milligan 3 (Davison, Christensen), PPG, 16:00	SN - Bates 3 (Van Diest, Andrews), 17:21
SN 2 2 0 - 4 1st: SN - Sacco 1 (Bates, Campbell), PPG, 2:51	OT: no scoring Penalties: MC 4-8, SN 3-9	3rd: SN - Milligan 4 (Christensen, Black), PPG, 10:22 Penalties: AUG 7-14, SN 10-20
SN - Froese 1 (Christensen, Phillips), 8:10	Power Play: MC 1-3, SN 2-4	Power Play: AUG 0-8, SN 1-5
2nd: SN - Campbell 1 (Bates, Froese), PPG, 3:13	Saves: Feaver (MC) 13-15-13-0 - 41 (65:00)	Saves: Schmit (AUG) 8-12-12 - 32 (60:00)
SN - Pung 2 (Bates, Froese), PPG, 18:12	Black (SN) 20-7-7-1 - 35 (65:00)	Black (SN) 9-16-12 - 37 (60:00)
3rd: MSOE - Gauthier 1 (Gintoli, Wagner), 16:18 Penalties: MSOE 7-25, SN 5-10	Game #8 (Nov. 25)	Game #13 (Jan. 2)
Power Play: MSOE 0-5, SN 3-6	Cornerstone Community Center (743)	Kern Center (231)
Saves: Woodman (MSOE) 9-8-5 - 22 (60:00)	No. 1 St. Norbert 2, Manhattanville 1 (OT)	MSOE 2, No. 1 St. Norbert 1
Black (SN) 11-10-4 - 25 (60:00)	MC 0 0 1 0 - 1 SN 0 0 1 1 - 2	SN 1 0 0 - 1 MSOE 0 1 1 - 2
Game #3 (Nov. 10)	1st: no scoring	1st: SN - Uchyn 5 (Christensen, Campbell), 17:27
Cornerstone Community Center (826)	2nd: no scoring	2nd: MSOE - Wagner 5 (Gintoli), 2:02
No. 1 St. Norbert 3, Trine 0 TU 0 0 0 - 0	3rd: SN - Phillips 3 (Sacco), 11:13	3rd: MSOE - Hinrichs 4 (Wagner), 1:31
TU 0 0 0 - 0 SN 0 0 3 - 3	MC - Bommarito 4 (unassisted), 14:09 OT: SN - Black 2 (Uchyn, Christensen), PPG, 3:10	Penalties: SN 3-6, MSOE 4-19 Power Play: SN 0-3, MSOE 0-2
1st: no scoring	Penalties: MC 2-4, SN 2-4	Saves: Black (SN) 8-5-4 - 17 (58:57)
1st: no scoring 2nd: no scoring	Penalties: MC 2-4, SN 2-4 Power Play: MC 0-2, SN 1-2	
1st: no scoring 2nd: no scoring 3rd: SN - Bates 1 (Sacco, Froese), PPG, 0:56	Penalties: MC 2-4, SN 2-4 Power Play: MC 0-2, SN 1-2 Saves: Feaver (MC) 8-5-15-6 - 34 (63:10)	Saves: Black (SN) 8-5-4 - 17 (58:57) Woodman (MSOE) 8-17-10 - 35 (60:00)
1st: no scoring 2nd: no scoring 3rd: SN - Bates 1 (Sacco, Froese), PPG, 0:56 SN - Pung 3 (Bates, Karakas), 2:43 SN - Uchyn 2 (Christensen, Milligan), PPG, 18:31	Penalties: MC 2-4, SN 2-4 Power Play: MC 0-2, SN 1-2 Saves: Feaver (MC) 8-5-15-6 - 34 (63:10) Black (SN) 3-10-8-0 - 21 (63:10)	Saves: Black (SN) 8-5-4 - 17 (58:57) Woodman (MSOE) 8-17-10 - 35 (60:00) Game #14 (Jan. 5) Alumni Memorial Fieldhouse (239)
1st: no scoring 2nd: no scoring 3rd: SN - Bates 1 (Sacco, Froese), PPG, 0:56	Penalties: MC 2-4, SN 2-4 Power Play: MC 0-2, SN 1-2 Saves: Feaver (MC) 8-5-15-6 - 34 (63:10) Black (SN) 3-10-8-0 - 21 (63:10) Game #9 (Dec. 1)	Saves: Black (SN) 8-5-4 - 17 (58:57)
1st: no scoring 2nd: no scoring 3rd: SN - Bates 1 (Sacco, Froese), PPG, 0:56	Penalties: MC 2-4, SN 2-4 Power Play: MC 0-2, SN 1-2 Saves: Feaver (MC) 8-5-15-6 - 34 (63:10) Black (SN) 3-10-8-0 - 21 (63:10) Game #9 (Dec. 1) Appleton Family Ice Cener (721)	Saves: Black (SN) 8-5-4 - 17 (58:57)
1st: no scoring 2nd: no scoring 3rd: SN - Bates 1 (Sacco, Froese), PPG, 0:56	Penalties: MC 2-4, SN 2-4 Power Play: MC 0-2, SN 1-2 Saves: Feaver (MC) 8-5-15-6 - 34 (63:10) Black (SN) 3-10-8-0 - 21 (63:10) Game #9 (Dec. 1)	Saves: Black (SN) 8-5-4 - 17 (58:57)
1st: no scoring 2nd: no scoring 3rd: SN - Bates 1 (Sacco, Froese), PPG, 0:56	Penalties: MC 2-4, SN 2-4 Power Play: MC 0-2, SN 1-2 Saves: Feaver (MC) 8-5-15-6 - 34 (63:10) Black (SN) 3-10-8-0 - 21 (63:10) Game #9 (Dec. 1) Appleton Family Ice Cener (721) No. 1 St. Norbert 3, Lawrence 2 SN 1 0 2 - 3 LU 1 0 1 - 2	Saves: Black (SN) 8-5-4 - 17 (58:57)
1st: no scoring 2nd: no scoring 3rd: SN - Bates 1 (Sacco, Froese), PPG, 0:56	Penalties: MC 2-4, SN 2-4 Power Play: MC 0-2, SN 1-2 Saves: Feaver (MC) 8-5-15-6 - 34 (63:10) Black (SN) 3-10-8-0 - 21 (63:10) Game #9 (Dec. 1) Appleton Family Ice Cener (721) No. 1 St. Norbert 3, Lawrence 2 SN 1 0 2 - 3 LU 1 0 1 - 2 1st: LU - King 5 (Satalino, Frank), PPG, 5:44	Saves: Black (SN) 8-5-4 - 17 (58:57)
1st: no scoring 2nd: no scoring 3rd: SN - Bates 1 (Sacco, Froese), PPG, 0:56	Penalties: MC 2-4, SN 2-4 Power Play: MC 0-2, SN 1-2 Saves: Feaver (MC) 8-5-15-6 - 34 (63:10) Black (SN) 3-10-8-0 - 21 (63:10) Game #9 (Dec. 1) Appleton Family Ice Cener (721) No. 1 St. Norbert 3, Lawrence 2 SN 1 0 2 - 3 LU 1 0 1 - 2	Saves: Black (SN) 8-5-4 - 17 (58:57)
1st: no scoring 2nd: no scoring 3rd: SN - Bates 1 (Sacco, Froese), PPG, 0:56	Penalties: MC 2-4, SN 2-4 Power Play: MC 0-2, SN 1-2 Saves: Feaver (MC) 8-5-15-6 - 34 (63:10) Black (SN) 3-10-8-0 - 21 (63:10) Game #9 (Dec. 1) Appleton Family Ice Cener (721) No. 1 St. Norbert 3, Lawrence 2 SN 1 0 2 - 3 LU 1 0 1 - 2 1st: LU - King 5 (Satalino, Frank), PPG, 5:44 SN - Christensen 1 (Uchyn, Milligan), 18:33 2nd: no scoring 3rd: SN - Nicksic 1 (Phillips), 4:32	Saves: Black (SN) 8-5-4 - 17 (58:57)
1st: no scoring 2nd: no scoring 3rd: SN - Bates 1 (Sacco, Froese), PPG, 0:56	Penalties: MC 2-4, SN 2-4 Power Play: MC 0-2, SN 1-2 Saves: Feaver (MC) 8-5-15-6 - 34 (63:10) Black (SN) 3-10-8-0 - 21 (63:10) Game #9 (Dec. 1) Appleton Family Ice Cener (721) No. 1 St. Norbert 3, Lawrence 2 SN 1 0 2 - 3 LU 1 0 1 - 2 1st: LU - King 5 (Satalino, Frank), PPG, 5:44 SN - Christensen 1 (Uchyn, Milligan), 18:33 2nd: no scoring 3rd: SN - Nicksic 1 (Phillips), 4:32 SN - Yates 1 (Rygus, T.J. Black), 13:52	Saves: Black (SN) 8-5-4 - 17 (58:57)
1st: no scoring 2nd: no scoring 3rd: SN - Bates 1 (Sacco, Froese), PPG, 0:56	Penalties: MC 2-4, SN 2-4 Power Play: MC 0-2, SN 1-2 Saves: Feaver (MC) 8-5-15-6 - 34 (63:10) Black (SN) 3-10-8-0 - 21 (63:10) Game #9 (Dec. 1) Appleton Family Ice Cener (721) No. 1 St. Norbert 3, Lawrence 2 SN 1 0 2 - 3 LU 1 0 1 - 2 1st: LU - King 5 (Satalino, Frank), PPG, 5:44 SN - Christensen 1 (Uchyn, Milligan), 18:33 2nd: no scoring 3rd: SN - Nicksic 1 (Phillips), 4:32 SN - Yates 1 (Rygus, T.J. Black), 13:52 LU - Felan 5 (Montemurro, King), PPG/EXG, 18:33	Saves: Black (SN) 8-5-4 - 17 (58:57)
1st: no scoring 2nd: no scoring 3rd: SN - Bates 1 (Sacco, Froese), PPG, 0:56	Penalties: MC 2-4, SN 2-4 Power Play: MC 0-2, SN 1-2 Saves: Feaver (MC) 8-5-15-6 - 34 (63:10) Black (SN) 3-10-8-0 - 21 (63:10) Game #9 (Dec. 1) Appleton Family Ice Cener (721) No. 1 St. Norbert 3, Lawrence 2 SN 1 0 2 - 3 LU 1 0 1 - 2 Ist: LU - King 5 (Satalino, Frank), PPG, 5:44 SN - Christensen 1 (Uchyn, Milligan), 18:33 2nd: no scoring 3rd: SN - Nicksic 1 (Phillips), 4:32 SN - Yates 1 (Rygus, TJ. Black), 13:52 LU - Felan 5 (Montemurro, King), PPG/EXG, 18:33 Penalties: SN 5-10, LU 8-27 Power Play: SN 0-7, LU 2-5	Saves: Black (SN) 8-5-4 - 17 (58:57)
1st: no scoring 2nd: no scoring 3rd: SN - Bates 1 (Sacco, Froese), PPG, 0:56	Penalties: MC 2-4, SN 2-4 Power Play: MC 0-2, SN 1-2 Saves: Feaver (MC) 8-5-15-6 - 34 (63:10) Black (SN) 3-10-8-0 - 21 (63:10) Game #9 (Dec. 1) Appleton Family Ice Cener (721) No. 1 St. Norbert 3, Lawrence 2 SN 1 0 2 - 3 LU 1 0 1 - 2 1st: LU - King 5 (Satalino, Frank), PPG, 5:44 SN - Christensen 1 (Uchyn, Milligan), 18:33 2nd: no scoring 3rd: SN - Nicksic 1 (Phillips), 4:32 SN - Yates 1 (Rygus, T.J. Black), 13:52 LU - Felan 5 (Montemurro, King), PPG/EXG, 18:33 Penalties: SN 5-10, LU 8-27 Power Play: SN 0-7, LU 2-5 Saves: Black (SN) 4-5-6 - 15 (60:00)	Saves: Black (SN) 8-5-4 - 17 (58:57)
1st: no scoring 2nd: no scoring 3rd: SN - Bates 1 (Sacco, Froese), PPG, 0:56	Penalties: MC 2-4, SN 2-4 Power Play: MC 0-2, SN 1-2 Saves: Feaver (MC) 8-5-15-6 - 34 (63:10) Black (SN) 3-10-8-0 - 21 (63:10) Game #9 (Dec. 1) Appleton Family Ice Cener (721) No. 1 St. Norbert 3, Lawrence 2 SN 1 0 2 - 3 LU 1 0 1 - 2 Ist: LU - King 5 (Satalino, Frank), PPG, 5:44 SN - Christensen 1 (Uchyn, Milligan), 18:33 2nd: no scoring 3rd: SN - Nicksic 1 (Phillips), 4:32 SN - Yates 1 (Rygus, TJ. Black), 13:52 LU - Felan 5 (Montemurro, King), PPG/EXG, 18:33 Penalties: SN 5-10, LU 8-27 Power Play: SN 0-7, LU 2-5	Saves: Black (SN) 8-5-4 - 17 (58:57)
1st: no scoring 2nd: no scoring 3rd: SN - Bates 1 (Sacco, Froese), PPG, 0:56	Penalties: MC 2-4, SN 2-4 Power Play: MC 0-2, SN 1-2 Saves: Feaver (MC) 8-5-15-6 - 34 (63:10) Black (SN) 3-10-8-0 - 21 (63:10) Game #9 (Dec. 1) Appleton Family Ice Cener (721) No. 1 St. Norbert 3, Lawrence 2 SN 1 0 2 - 3 LU 1 0 1 - 2 1st: LU - King 5 (Satalino, Frank), PPG, 5:44 SN - Christensen 1 (Uchyn, Milligan), 18:33 2nd: no scoring 3rd: SN - Nicksic 1 (Phillips), 4:32 SN - Yates 1 (Rygus, T.J. Black), 13:52 LU - Felan 5 (Montemurro, King), PPG/EXG, 18:33 Penalties: SN 5-10, LU 8-27 Power Play: SN 0-7, LU 2-5 Saves: Black (SN) 4-5-6 - 15 (60:00)	Saves: Black (SN) 8-5-4 - 17 (58:57)
1st: no scoring 2nd: no scoring 3rd: SN - Bates 1 (Sacco, Froese), PPG, 0:56	Penalties: MC 2-4, SN 2-4 Power Play: MC 0-2, SN 1-2 Saves: Feaver (MC) 8-5-15-6 - 34 (63:10) Black (SN) 3-10-8-0 - 21 (63:10) Game #9 (Dec. 1) Appleton Family Ice Cener (721) No. 1 St. Norbert 3, Lawrence 2 SN 1 0 2 - 3 LU 1 0 1 - 2 1st: LU - King 5 (Satalino, Frank), PPG, 5:44 SN - Christensen 1 (Uchyn, Milligan), 18:33 2nd: no scoring 3rd: SN - Nicksic 1 (Phillips), 4:32 SN - Yates 1 (Rygus, T.J. Black), 13:52 LU - Felan 5 (Montemurro, King), PPG/EXG, 18:33 Penalties: SN 5-10, LU 8-27 Power Play: SN 0-7, LU 2-5 Saves: Black (SN) 4-5-6 - 15 (60:00) Cline (LU) 6-15-10 - 31 (58:45) Game #10 (Dec. 2) Blue Line Family Ice Center (721)	Saves: Black (SN) 8-5-4 - 17 (58:57)
1st: no scoring 2nd: no scoring 3rd: SN - Bates 1 (Sacco, Froese), PPG, 0:56	Penalties: MC 2-4, SN 2-4 Power Play: MC 0-2, SN 1-2 Saves: Feaver (MC) 8-5-15-6 - 34 (63:10) Black (SN) 3-10-8-0 - 21 (63:10) Game #9 (Dec. 1) Appleton Family Ice Cener (721) No. 1 St. Norbert 3, Lawrence 2 SN 1 0 2 - 3 LU 1 0 1 - 2 1st: LU - King 5 (Satalino, Frank), PPG, 5:44 SN - Christensen 1 (Uchyn, Milligan), 18:33 2nd: no scoring 3rd: SN - Nicksic 1 (Phillips), 4:32 SN - Yates 1 (Rygus, T.J. Black), 13:52 LU - Felan 5 (Montemurro, King), PPG/EXG, 18:33 Penalties: SN 5-10, LU 8-27 Power Play: SN 0-7, LU 2-5 Saves: Black (SN) 4-5-6 - 15 (60:00) Cline (LU) 6-15-10 - 31 (58:45) Game #10 (Dec. 2) Blue Line Family Ice Center (721) No. 1 St. Norbert 4, Marian 1	Saves: Black (SN) 8-5-4 - 17 (58:57)
1st: no scoring 2nd: no scoring 3rd: SN - Bates 1 (Sacco, Froese), PPG, 0:56	Penalties: MC 2-4, SN 2-4 Power Play: MC 0-2, SN 1-2 Saves: Feaver (MC) 8-5-15-6 - 34 (63:10) Black (SN) 3-10-8-0 - 21 (63:10) Game #9 (Dec. 1) Appleton Family Ice Cener (721) No. 1 St. Norbert 3, Lawrence 2 SN 1 0 2 - 3 LU 1 0 1 - 2 1st: LU - King 5 (Satalino, Frank), PPG, 5:44 SN - Christensen 1 (Uchyn, Milligan), 18:33 2nd: no scoring 3rd: SN - Nicksic 1 (Phillips), 4:32 SN - Yates 1 (Rygus, T.J. Black), 13:52 LU - Felan 5 (Montemurro, King), PPG/EXG, 18:33 Penalties: SN 5-10, LU 8-27 Power Play: SN 0-7, LU 2-5 Saves: Black (SN) 4-5-6 - 15 (60:00) Cline (LU) 6-15-10 - 31 (58:45) Game #10 (Dec. 2) Blue Line Family Ice Center (721)	Saves: Black (SN) 8-5-4 - 17 (58:57)
1st: no scoring 2nd: no scoring 3rd: SN - Bates 1 (Sacco, Froese), PPG, 0:56	Penalties: MC 2-4, SN 2-4 Power Play: MC 0-2, SN 1-2 Saves: Feaver (MC) 8-5-15-6 - 34 (63:10) Black (SN) 3-10-8-0 - 21 (63:10) Game #9 (Dec. 1) Appleton Family Ice Cener (721) No. 1 St. Norbert 3, Lawrence 2 SN 1 0 2 - 3 LU 1 0 1 - 2 Ist: LU - King 5 (Satalino, Frank), PPG, 5:44 SN - Christensen 1 (Uchyn, Milligan), 18:33 2nd: no scoring 3rd: SN - Nicksic 1 (Phillips), 4:32 SN - Yates 1 (Rygus, TJ. Black), 13:52 LU - Felan 5 (Montemurro, King), PPG/EXG, 18:33 Penalties: SN 5-10, LU 8-27 Power Play: SN 0-7, LU 2-5 Saves: Black (SN) 4-5-6 - 15 (60:00) Cline (LU) 6-15-10 - 31 (58:45) Game #10 (Dec. 2) Blue Line Family Ice Center (721) No. 1 St. Norbert 4, Marian 1 SN 2 0 2 - 4 MU 0 0 1 - 1 1st: SN - Uchyn 4 (LeSage, Davison), PPG, 9:26	Saves: Black (SN) 8-5-4 - 17 (58:57)
1st: no scoring 2nd: no scoring 3rd: SN - Bates 1 (Sacco, Froese), PPG, 0:56	Penalties: MC 2-4, SN 2-4 Power Play: MC 0-2, SN 1-2 Saves: Feaver (MC) 8-5-15-6 - 34 (63:10) Black (SN) 3-10-8-0 - 21 (63:10) Game #9 (Dec. 1) Appleton Family Ice Cener (721) No. 1 St. Norbert 3, Lawrence 2 SN 1 0 2 - 3 LU 1 0 1 - 2 1st: LU - King 5 (Satalino, Frank), PPG, 5:44 SN - Christensen 1 (Uchyn, Milligan), 18:33 2nd: no scoring 3rd: SN - Nicksic 1 (Phillips), 4:32 SN - Yates 1 (Rygus, T.J. Black), 13:52 LU - Felan 5 (Montemurro, King), PPG/EXG, 18:33 Penalties: SN 5-10, LU 8-27 Power Play: SN 0-7, LU 2-5 Saves: Black (SN) 4-5-6 - 15 (60:00) Cline (LU) 6-15-10 - 31 (58:45) Game #10 (Dec. 2) Blue Line Family Ice Center (721) No. 1 St. Norbert 4, Marian 1 SN 2 0 2 - 4 MU 0 0 0 1 - 1 1st: SN - Uchyn 4 (LeSage, Davison), PPG, 9:26 SN - Black 3 (LeSage, Nicksic), PPG, 9:59	Saves: Black (SN) 8-5-4 - 17 (58:57)
1st: no scoring 2nd: no scoring 3rd: SN - Bates 1 (Sacco, Froese), PPG, 0:56	Penalties: MC 2-4, SN 2-4 Power Play: MC 0-2, SN 1-2 Saves: Feaver (MC) 8-5-15-6 - 34 (63:10) Black (SN) 3-10-8-0 - 21 (63:10) Game #9 (Dec. 1) Appleton Family Ice Cener (721) No. 1 St. Norbert 3, Lawrence 2 SN 1 0 2 - 3 LU 1 0 1 - 2 1st: LU - King 5 (Satalino, Frank), PPG, 5:44 SN - Christensen 1 (Uchyn, Milligan), 18:33 2nd: no scoring 3rd: SN - Nicksic 1 (Phillips), 4:32 SN - Yates 1 (Rygus, T.J. Black), 13:52 LU - Felan 5 (Montemurro, King), PPG/EXG, 18:33 Penalties: SN 5-10, LU 8-27 Power Play: SN 0-7, LU 2-5 Saves: Black (SN) 4-5-6 - 15 (60:00) Cline (LU) 6-15-10 - 31 (58:45) Game #10 (Dec. 2) Blue Line Family Ice Center (721) No. 1 St. Norbert 4, Marian 1 SN 2 0 2 - 4 MU 0 0 1 - 1 1st: SN - Uchyn 4 (LeSage, Davison), PPG, 9:26 SN - Black 3 (LeSage, Nicksic), PPG, 9:59 2nd: no scoring	Saves: Black (SN) 8-5-4 - 17 (58:57)
1st: no scoring 2nd: no scoring 3rd: SN - Bates 1 (Sacco, Froese), PPG, 0:56	Penalties: MC 2-4, SN 2-4 Power Play: MC 0-2, SN 1-2 Saves: Feaver (MC) 8-5-15-6 - 34 (63:10) Black (SN) 3-10-8-0 - 21 (63:10) Game #9 (Dec. 1) Appleton Family Ice Cener (721) No. 1 St. Norbert 3, Lawrence 2 SN 1 0 2 - 3 LU 1 0 1 - 2 1st: LU - King 5 (Satalino, Frank), PPG, 5:44 SN - Christensen 1 (Uchyn, Milligan), 18:33 2nd: no scoring 3rd: SN - Nicksic 1 (Phillips), 4:32 SN - Yates 1 (Rygus, T.J. Black), 13:52 LU - Felan 5 (Montemurro, King), PPG/EXG, 18:33 Penalties: SN 5-10, LU 8-27 Power Play: SN 0-7, LU 2-5 Saves: Black (SN) 4-5-6 - 15 (60:00) Cline (LU) 6-15-10 - 31 (58:45) Game #10 (Dec. 2) Blue Line Family Ice Center (721) No. 1 St. Norbert 4, Marian 1 SN 2 0 2 - 4 MU 0 0 0 1 - 1 1st: SN - Uchyn 4 (LeSage, Davison), PPG, 9:26 SN - Black 3 (LeSage, Nicksic), PPG, 9:59	Saves: Black (SN) 8-5-4 - 17 (58:57)
1st: no scoring 2nd: no scoring 3rd: SN - Bates 1 (Sacco, Froese), PPG, 0:56	Penalties: MC 2-4, SN 2-4 Power Play: MC 0-2, SN 1-2 Saves: Feaver (MC) 8-5-15-6 - 34 (63:10) Black (SN) 3-10-8-0 - 21 (63:10) Game #9 (Dec. 1) Appleton Family Ice Cener (721) No. 1 St. Norbert 3, Lawrence 2 SN 1 0 2 - 3 LU 1 0 1 - 2 Ist: LU - King 5 (Satalino, Frank), PPG, 5:44 SN - Christensen 1 (Uchyn, Milligan), 18:33 2nd: no scoring 3rd: SN - Nicksic 1 (Phillips), 4:32 SN - Yates 1 (Rygus, T.J. Black), 13:52 LU - Felan 5 (Montemurro, King), PPG/EXG, 18:33 Penalties: SN 5-10, LU 8-27 Power Play: SN 0-7, LU 2-5 Saves: Black (SN) 4-5-6 - 15 (60:00) Cline (LU) 6-15-10 - 31 (58:45) Game #10 (Dec. 2) Blue Line Family Ice Center (721) No. 1 St. Norbert 4, Marian 1 SN 2 0 2 - 4 MU 0 0 1 - 1 Ist: SN - Uchyn 4 (LeSage, Davison), PPG, 9:26 SN - Black 3 (LeSage, Nicksic), PPG, 9:59 2nd: no scoring 3rd: MU - Lewington 4 (Stewart, Thorogood), PPG, 3:26 SN - Sacco 2 (Campbell, Froese), PPG, 5:54 SN - Froese 4 (Davison, Pung), ENG, 18:36	Saves: Black (SN) 8-5-4 - 17 (58:57)
1st: no scoring 2nd: no scoring 3rd: SN - Bates 1 (Sacco, Froese), PPG, 0:56	Penalties: MC 2-4, SN 2-4 Power Play: MC 0-2, SN 1-2 Saves: Feaver (MC) 8-5-15-6 - 34 (63:10) Black (SN) 3-10-8-0 - 21 (63:10) Game #9 (Dec. 1) Appleton Family Ice Cener (721) No. 1 St. Norbert 3, Lawrence 2 SN 1 0 2 - 3 LU 1 0 1 - 2 1st: LU - King 5 (Satalino, Frank), PPG, 5:44 SN - Christensen 1 (Uchyn, Milligan), 18:33 2nd: no scoring 3rd: SN - Nicksic 1 (Phillips), 4:32 SN - Yates 1 (Rygus, T.J. Black), 13:52 LU - Felan 5 (Montemurro, King), PPG/EXG, 18:33 Penalties: SN 5-10, LU 8-27 Power Play: SN 0-7, LU 2-5 Saves: Black (SN) 4-5-6 - 15 (60:00) Cline (LU) 6-15-10 - 31 (58:45) Game #10 (Dec. 2) Blue Line Family Ice Center (721) No. 1 St. Norbert 4, Marian 1 SN 2 0 2 - 4 MU 0 0 1 - 1 1st: SN - Uchyn 4 (LeSage, Davison), PPG, 9:26 SN - Black 3 (LeSage, Nicksic), PPG, 9:59 2nd: no scoring 3rd: MU - Lewington 4 (Stewart, Thorogood), PPG, 3:26 SN - Sacco 2 (Campbell, Froese), PPG, 5:54 SN - Froese 4 (Davison, Pung), ENG, 18:36 Penalties: SN 5-10, MU 12-32	Saves: Black (SN) 8-5-4 - 17 (58:57)
1st: no scoring 2nd: no scoring 3rd: SN - Bates 1 (Sacco, Froese), PPG, 0:56	Penalties: MC 2-4, SN 2-4 Power Play: MC 0-2, SN 1-2 Saves: Feaver (MC) 8-5-15-6 - 34 (63:10) Black (SN) 3-10-8-0 - 21 (63:10) Game #9 (Dec. 1) Appleton Family Ice Cener (721) No. 1 St. Norbert 3, Lawrence 2 SN 1 0 2 - 3 LU 1 0 1 - 2 Ist: LU - King 5 (Satalino, Frank), PPG, 5:44 SN - Christensen 1 (Uchyn, Milligan), 18:33 2nd: no scoring 3rd: SN - Nicksic 1 (Phillips), 4:32 SN - Yates 1 (Rygus, T.J. Black), 13:52 LU - Felan 5 (Montemurro, King), PPG/EXG, 18:33 Penalties: SN 5-10, LU 8-27 Power Play: SN 0-7, LU 2-5 Saves: Black (SN) 4-5-6 - 15 (60:00) Cline (LU) 6-15-10 - 31 (58:45) Game #10 (Dec. 2) Blue Line Family Ice Center (721) No. 1 St. Norbert 4, Marian 1 SN 2 0 2 - 4 MU 0 0 1 - 1 Ist: SN - Uchyn 4 (LeSage, Davison), PPG, 9:26 SN - Black 3 (LeSage, Nicksic), PPG, 9:59 2nd: no scoring 3rd: MU - Lewington 4 (Stewart, Thorogood), PPG, 3:26 SN - Sacco 2 (Campbell, Froese), PPG, 5:54 SN - Froese 4 (Davison, Pung), ENG, 18:36	Saves: Black (SN) 8-5-4 - 17 (58:57)
1st: no scoring 2nd: no scoring 3rd: SN - Bates 1 (Sacco, Froese), PPG, 0:56	Penalties: MC 2-4, SN 2-4 Power Play: MC 0-2, SN 1-2 Saves: Feaver (MC) 8-5-15-6 - 34 (63:10) Black (SN) 3-10-8-0 - 21 (63:10) Game #9 (Dec. 1) Appleton Family Ice Cener (721) No. 1 St. Norbert 3, Lawrence 2 SN 1 0 2 - 3 LU 1 0 1 - 2 1st: LU - King 5 (Satalino, Frank), PPG, 5:44 SN - Christensen 1 (Uchyn, Milligan), 18:33 2nd: no scoring 3rd: SN - Nicksic 1 (Phillips), 4:32 SN - Yates 1 (Rygus, T.J. Black), 13:52 LU - Felan 5 (Montemurro, King), PPG/EXG, 18:33 Penalties: SN 5-10, LU 8-27 Power Play: SN 0-7, LU 2-5 Saves: Black (SN) 4-5-6 - 15 (60:00) Cline (LU) 6-15-10 - 31 (58:45) Game #10 (Dec. 2) Blue Line Family Ice Center (721) No. 1 St. Norbert 4, Marian 1 SN 2 0 2 - 4 MU 0 0 1 - 1 1st: SN - Uchyn 4 (LeSage, Davison), PPG, 9:26 SN - Black 3 (LeSage, Nicksic), PPG, 9:59 2nd: no scoring 3rd: MU - Lewington 4 (Stewart, Thorogood), PPG, 3:26 SN - Sacco 2 (Campbell, Froese), PPG, 5:54 SN - Froese 4 (Davison, Pung), ENG, 18:36 Penalties: SN 5-10, MU 12-32 Power Play: SN 3-10, MU 1-4	Saves: Black (SN) 8-5-4 - 17 (58:57)
1st: no scoring 2nd: no scoring 3rd: SN - Bates 1 (Sacco, Froese), PPG, 0:56	Penalties: MC 2-4, SN 2-4 Power Play: MC 0-2, SN 1-2 Saves: Feaver (MC) 8-5-15-6 - 34 (63:10) Black (SN) 3-10-8-0 - 21 (63:10) Game #9 (Dec. 1) Appleton Family Ice Cener (721) No. 1 St. Norbert 3, Lawrence 2 SN 1 0 2 - 3 LU 1 0 1 - 2 Ist: LU - King 5 (Satalino, Frank), PPG, 5:44 SN - Christensen 1 (Uchyn, Milligan), 18:33 2nd: no scoring 3rd: SN - Nicksic 1 (Phillips), 4:32 SN - Yates 1 (Rygus, TJ. Black), 13:52 LU - Felan 5 (Montemurro, King), PPG/EXG, 18:33 Penalties: SN 5-10, LU 8-27 Power Play: SN 0-7, LU 2-5 Saves: Black (SN) 4-5-6 - 15 (60:00) Cline (LU) 6-15-10 - 31 (58:45) Game #10 (Dec. 2) Blue Line Family Ice Center (721) No. 1 St. Norbert 4, Marian 1 SN 2 0 2 - 4 MU 0 0 1 - 1 1st: SN - Uchyn 4 (LeSage, Davison), PPG, 9:26 SN - Black 3 (LeSage, Nicksic), PPG, 9:59 2nd: no scoring 3rd: MU - Lewington 4 (Stewart, Thorogood), PPG, 3:26 SN - Sacco 2 (Campbell, Froese), PPG, 5:54 SN - Froese 4 (Davison, Pung), ENG, 18:36 Penalties: SN 5-10, MU 12-32 Power Play: SN 3-10, MU 1-4 Saves: Black (SN) 10-12-5 - 27 (60:00)	Saves: Black (SN) 8-5-4 - 17 (58:57)
1st: no scoring 2nd: no scoring 3rd: SN - Bates 1 (Sacco, Froese), PPG, 0:56	Penalties: MC 2-4, SN 2-4 Power Play: MC 0-2, SN 1-2 Saves: Feaver (MC) 8-5-15-6 - 34 (63:10) Black (SN) 3-10-8-0 - 21 (63:10) Game #9 (Dec. 1) Appleton Family Ice Cener (721) No. 1 St. Norbert 3, Lawrence 2 SN 1 0 2 - 3 LU 1 0 1 - 2 Ist: LU - King 5 (Satalino, Frank), PPG, 5:44 SN - Christensen 1 (Uchyn, Milligan), 18:33 2nd: no scoring 3rd: SN - Nicksic 1 (Phillips), 4:32 SN - Yates 1 (Rygus, TJ. Black), 13:52 LU - Felan 5 (Montemurro, King), PPG/EXG, 18:33 Penalties: SN 5-10, LU 8-27 Power Play: SN 0-7, LU 2-5 Saves: Black (SN) 4-5-6 - 15 (60:00) Cline (LU) 6-15-10 - 31 (58:45) Game #10 (Dec. 2) Blue Line Family Ice Center (721) No. 1 St. Norbert 4, Marian 1 SN 2 0 2 - 4 MU 0 0 1 - 1 1st: SN - Uchyn 4 (LeSage, Davison), PPG, 9:26 SN - Black 3 (LeSage, Nicksic), PPG, 9:59 2nd: no scoring 3rd: MU - Lewington 4 (Stewart, Thorogood), PPG, 3:26 SN - Sacco 2 (Campbell, Froese), PPG, 5:54 SN - Froese 4 (Davison, Pung), ENG, 18:36 Penalties: SN 5-10, MU 12-32 Power Play: SN 3-10, MU 1-4 Saves: Black (SN) 10-12-5 - 27 (60:00)	Saves: Black (SN) 8-5-4 - 17 (58:57)

Saves: Black (SN) 13-10-14 - 37 (60:00) Haugenoe (EC) 7-3-4 - 14 (58:57)

2017-2018 St. Norbert Hockey Game Summaries

Game #16 (Jan. 12) Cornerstone Community Center (956)	Game #21 (Jan. 27) Thunder Ice Arena (215)	Game #26 (Feb. 16) Cornerstone Community Center (912)
No. 1 St. Norbert 7, Marian 2	No. 2 St. Norbert 5, Trine 1	No. 2 St. Norbert 3, Lawrence 1
MU 0 2 0 - 2 SN 2 2 3 - 7	SN 1 4 0 - 5 TU 1 0 0 - 1	LU 0 0 1 - 1 SN 0 1 2 - 3
1st: SN - Nicksic 2 (LeSage, Phillips), 9:57	1st: TU - Suffredini 1 (Karbler, Meisenbacher), 5:59 SN - Milligan 10 (Sacco, Uchyn), 9:10	1st: no scoring
SN - Milligan 9 (Davison, Nicksic), PPG, 19:25 2nd: SN - Bates 5 (Davison, Milligan), 10:49	2nd: SN - Phillips 6 (Campbell), 0:52	2nd: SN - Karakas 2 (Yates, Davison), 6:07 3rd: SN - Bates 10 (Sacco, Phillips), PPG, 6:58
MU - Weston 1 (Stewart, Thorogood), 14:28 MU - Howie 5 (unassisted), SHG, 18:01	SN - Uchyn 6 (Sacco, Milligan), 1:47 SN - Nicksic 4 (Christensen, Campbell), 7:28	LU - Koepplinger 17 (King, Frank), PPG, 13:40
SN - Black 4 (Uchyn, Nicksic), PPG, 19:00	SN - Christensen 4 (Campbell, T.J. Black), PPG, 15:42 3rd: no scoring	SN - Froese 10 (Bates, Davison), 17:26 Penalties: LU 8-16, SN 7-14
3rd: SN - Sacco 4 (unassisted), 7:29 SN - Froese 7 (Johansson, Andrews), 8:33	Penalties: SN 4-8, TU 8-16	Power Play: LU 1-4, SN 1-5 Saves: Cline (LU) 14-16-8 - 39 (58:36)
SN - Black 5 (unassisted), PPG, 9:20 Penalties: MU 12-35, SN 7-14	Power Play: SN 1-7, TU 0-3 Saves: Black (SN) 4-7-5 - 16 (60:00)	Black (SN) 9-8-4 - 21 (60:00)
Power Play: MU 0-3, SN 3-7 Saves: Vorva (MU) 9-7-11 - 27 (60:00)	Young (TÚ) 13-3-x - 16 (27:28) Brickman (TU) x-3-13 - 16 (32:32)	Game #27 (Feb. 17)
Black (SN) 3-8-6 - 17 (60:00)	Game #22 (Feb. 2)	Cornerstone Community Center (980)
Game #17 (Jan. 13)	Cornerstone Community Center (987)	No. 2 St. Norbert 3, Lawrence 1 LU 0 0 1 - 1
Cornerstone Community Center (1,032) No. 1 St. Norbert 6, Lawrence 0	No. 3 St. Norbert 4, St. Scholastica 1 SS 1 0 0 - 1	SN 1 2 0 - 3 1st: SN - Uchyn 8 (Sacco, LeSage), PPG, 14:26
LU 0 0 0 - 0	SN 1 0 3 - 4	2nd: SN - Sacco 10 (Johansson, Andrews), 12:36
SN 4 2 0 - 6 1st: SN - Pung 5 (Froese), 0:54	1st: SN - Sacco 8 (Bates, Pung), PPG, 13:18 SS - Golka 5 (unassisted), 18:15	SN - Karakas 3 (Andrews, Yates), 14:55 3rd: LU - King 16 (Joehnk, Frank), PPG, 14:01
SN - Sacco 5 (Milligan, Nicksic), 4:42 SN - Black 6 (Karakas), 13:41	2nd: no scoring 3rd: SN - Phillips 7 (Christensen), 1:21	Penalties: LÜ 8-16, SN 9-18 Power Play: LU 1-5, SN 1-4
SN - LeSage 2 (Campbell, Froese), 17:20	SN - Black 8 (Karakas, Yates), 5:25 SN - Campbell 2 (Johansson), SHG/ENG, 19:59	Saves: Cline (LU) 10-9-8 - 27 (58:37)
2nd: SN - LeSage 3 (Bates, Froese), 5:49 SN - Mather 2 (Phillips, Andrews), PPG, 9:55	Penalties: SS 6-15, SN 7-14	Black (SN) 7-4-7 - 18 (60:00)
3rd: no scoring Penalties: LU 7-14, SN 7-14	Power Play: SS 0-4, SN 1-4 Saves: Steeves (SS) 13-14-13 - 40 (58:16)	Game #28 (Feb. 24) Cornerstone Community Center (1,256)
Power Play: LU 0-7, SN 1-7	Black (SN) 2-7-5 - 14 (60:00)	No. 2 St. Norbert 3, No. 13 Marian 0
Saves: Cline (LU) 10-x-3 - 13 (26:42) Procopio (LU) x-15-2 - 17 (33:18)	Game #23 (Feb. 3) Cornerstone Community Center (890)	MU 0 0 0 - 0 SN 2 0 1 - 3
Black (SN) 8-6-x - 14 (40:00) Bontorin (SN) x-x-10 - 10 (20:00)	No. 3 St. Norbert 5, Northland 0	1st: SN - Phillips 9 (Nicksic, Rygus), 0:35
Game #18 (Jan. 19)	NC 0 0 0 - 0 SN 3 1 1 - 5	SN - Christensen 6 (LeSage, Rygus), 19:51 2nd: no scoring
Bay Area Civic Center (425)	1st: SN - Black 9 (Karakas, Phillips), 2:33 SN - Froese 8 (Rygus), 6:45	3rd: SN - Froese 11 (Milligan, LeSage), 14:06 Penalties: MU 11-22, SN 7-14
Northland 5, No. 1 St. Norbert 4 SN 0 0 4 - 4	SN - Christensen 5 (Milligan, Campbell), 17:22 2nd: SN - Pung 7 (Bates, Sacco), PPG, 4:41	Power Play: MU 0-6, SN 0-10
NC 1 2 2 - 5 1st: NC - Jeske 2 (Bulling, Shaver), 6:36	3rd: SN - Mather 3 (Black, LeSage), 13:53	Saves: Vorva (MU) 10-19-7 - 36 (60:00) Black (SN) 5-2-5 - 12 (60:00)
2nd: NC - Racek 5 (Ford, DeBenedet), 0:39	Penalties: NC 9-29, SN 10-23 Power Play: NC 0-4, SN 1-4	Game #29 (March 3)
NC - Kraus 9 (Sonne), 18:44 3rd: NC - Glashauser 3 (Kraus, Sonne), 1:27	Saves: Smith (NC) 12-5-11 - 28 (60:00) Black (SN) 6-4-2 - 12 (60:00)	Arrington Ice Arena (999-c)
SN - Black 7 (Froese, Pung), 1:47 SN - Nicksic 3 (Andrews, Bates), 2:27	Game #24 (Feb. 9)	No. 2 St. Norbert 2, No. 1 Adrian 1 (OT) SN 0 0 1 1 - 2
NC - Shaver 3 (Riemer, Gonzalez), 2:33 SN - Bates 6 (Phillips), 10:54	Houghton County Arena (156)	AC 0 1 0 0 - 1 1st: no scoring
SN - Sacco 6 (Campbell), EXG, 19:31	No. 2 St. Norbert 8, Finlandia 1 SN 5 1 2 - 8	2nd: AC - Thompson 16 (McCloy, Brothers), 17:58
Power Play: SN 0-6, NC 0-4	FU 0 1 0 - 1 1st: SN - Andrews 2 (Pung, Froese), 3:06	3rd: SN - Froese 12 (Bates, Sacco), PPG, 10:02 OT: SN - Nicksic 5 (LeSage, Phillips), 3:19
Saves: Black (SN) 6-11-x - 17 (40:00) Bontorin (SN) x-x-4 - 4 (17:59)	SN - Mather 4 (Karakas, Yates), 6:20 SN - Davison 5 (Yates, Karakas), 16:42	Penalties: SN 3-6, AC 5-10 Power Play: SN 1-5, AC 0-3
Smith (NČ) 13-17-15 - 45 (60:00)	SN - Sacco 9 (Nicksic, Phillips), 17:04	Saves: Black (SN) 10-11-4-1 - 26 (63:19)
Game #19 (Jan. 20) Mars Lakeview Arena (287)	SN - Froese 9 (Pung, Bates), 18:09 2nd: FU - Chuinard 2 (Huibregtse), 3:30	Entmaa (AC) 12-9-12-1 - 34 (63:19)
St. Scholastica 4, No. 1 St. Norbert 3	SN - Yates 4 (Karakas, Johansson), 3:50 3rd: SN - Yates 5 (Campbell, Davison), 0:35	Game #30 (March 17) Cornerstone Community Center (1,641)
SN 0 1 2 - 3 SS 2 0 2 - 4	SN - Froberg 1 (Phillips, Davison), PPG, 16:39 Penalties: SN 3-9, FU 3-6	No. 1 St. Norbert 5, No. 11 Augsburg 2
1st: SS - Golka 4 (Star, Ross), 5:54	Power Play: SN 1-3, FU 0-3	AUG 0 2 0 - 2 SN 2 1 2 - 5
SS - Star 5 (Pionk, Golka), 7:35 2nd: SN - Bates 7 (Froese, Pung), 9:53	Saves: Black (SN) 4-x-x - 4 (20:00) Bontorin (SN) x-5-4 - 9 (39:57)	1st: SN - Karakas 4 (Yates, Johansson), 6:25 SN - Rygus 2 (Sacco, LeSage), 14:53
3rd: SS - Mismash 5 (Whiteley), 4:08 SS - Mismash 6 (Ross), PPG, 8:29	Gloss (FU) 8-x-x - 8 (20:00) Arnold (FU) x-6-10 - 16 (40:00)	2nd: SN - Bates 11 (Sacco, Pung), PPG, 0:28
SN - Bates 8 (Froese), 13:25 SN - Phillips 5 (Campbell), 18:22	Game #25 (Feb. 10)	AUG - Madry 7 (Larson, Rodriguez), 3:11 AUG - Dietsch 12 (Flynn, Anderson), 8:44
Penalties: SN 3-6, SS 3-6	Cornerstone Community Center (921)	3rd: SN - Nicksic 6 (Phillips, Sacco), 11:04 SN - Milligan 12 (Nicksic, Johansson), ENG, 18:45
Power Play: SN 0-3, SS 1-3 Saves: Black (SN) 4-6-7 - 17 (58:37)	No. 2 St. Norbert 6, Finlandia 0 FU 0 0 0 - 0	Penalties: AUG 3-6, SN 2-4
Ploszaj (SS) 8-11-8 - 27 (60:00)	SN 6 0 0 - 6 1st: SN - Rygus 1 (Bates, Pung), 3:51	Power Play: AUG 0-2, SN 1-3 Saves: Schmit (AUG) 7-13-11 - 31 (59:26)
Game #20 (Jan. 26) Arrington Ice Arena (921-c)	SN - Milligan 11 (Uchyn, Black), 5:52 SN - Bates 9 (Davison, Froese), PPG, 13:37	Black (SN) 8-10-5 - 23 (60:00)
No. 1 Adrian 3, No. 2 St. Norbert 2 (OT)	SN - Van Diest 1 (Rygus, Karakas), 14:41	
SN 1 1 0 0 - 2 AC 0 1 1 1 - 3	SN - Uchyn 7 (Milligan), 16:49 SN - Phillips 8 (Davison, Campbell), 18:08	
1st: SN - Sacco 7 (LeSage, Yates), 6:32 2nd: SN - Pung 6 (Christensen, Nicksic), 0:52	2nd: no scoring 3rd: no scoring	
AC - Boyd 10 (Cooper, Colatarci), 12:56 3rd: AC - McCloy 12 (Colatarci, Matson), 11:44	Penalties: FÜ 4-8, SN 1-2 Power Play: FU 0-1, SN 1-4	
OT: AC - Dunn 3 (McNair, Rust), 2:13	Saves: Arnold (FU) 12-x-x - 12 (14:41) Gloss (FU) 2-12-10 - 24 (45:19)	
Penalties: SN 6-12, AC 5-21 Power Play: SN 0-4, AC 0-5	Black (SN) 4-x-x - 4 (20:00)	
Saves: Black (SN) 12-12-16-0 - 40 (62:13) Entmaa (AC) 14-3-8-4 - 29 (62:13)	Bontorin (SN) x-6-x - 6 (20:00) O'Hara (SN) x-x-10 - 10 (20:00)	
, , , , , , ,	•	

1 Kevin O'Hara



2017-18: Played in one game, not allowing a goal in 20 minutes in net. Made 10 saves in a relief effort in a 6-0 win over Finlandia on Feb. 10. Academic All-Northern Collegiate Hockey Association honoree.



O'Hara's	Career St	tatistics					
Year	GP	Minutes	GA	GAA	Saves	Sv Pct.	W-L-T
2015	did not see action						
2016	did not s	see action					
2017	did not s	see action					
2018	1	20:00	0	0.00	10	1.00	0-0-0
Totals	1	20:00	0	0.00	10	1.00	0-0-0

O'Hara's Career Bests

Goals Allowed (Fewest - Game): 0 (2/10/18 vs. Finlandia)

Saves (Game): 10 (2/10/18 vs. Finlandia)

Saves Percentage (Game): 1.000 (2/10/18 vs. Finlandia)

First Career Win: n/a
First Career Shutout: n/a

2 Alfred Johansson

Sr. - Defense - 6-1 - 205 - Stockholm, Sweden - Wichita Falls Wildcats (NAHL)



2017-18: In 26 games, scored eight assists for eight points. Totaled two assists for two points in 5-2 win over Augsburg in NCAA Division III quarterfinal on March 17, his first career multipoint game. Has single assists in 3-1 win over UW-Eau Claire on Nov. 17, in 3-1 win over Augsburg on Dec. 8, in 7-2 win over Marian on Jan. 12, in 4-1 win over St. Scholastica on Feb. 2, in 8-1 win over Finlandia on Feb. 9 and in 3-1 win over Lawrence on Feb. 17. Transferred from Marian after freshman year.

Johanss	on's Car	eer Statis	tics at St. N	Norbert				
Year	GP	G	Α	Pts	Pen-PIM	PPG	SHG	GWG
2016	28	2	6	8	8-16	0	0	0
2017	27	1	6	7	9-18	0	0	1
2018	26	0	8	8	3-9	0	0	0
Totale	81	3	20	23	20-43	0	Ω	1

Johansson's Career Bests at St. Norbert

Goals: 1 (3 times, last 3/4/17 vs. Adrian)

Assists: 2 (3/17/18 vs. Augsburg)

Points: 1 (15 times, last 3/4/17 vs. Adrian)

Multi-Goal Games: 0

Multi-Point Games: 1

First Career Goal: 11/7/15 vs. Lake Forest First Career Assist: 11/14/15 vs. Aurora

5

Nick LeSage

Jr. - Defense - 6-0 - 190 - Green Bay, Wis. - Johnstown Tomahawks (NAHL)



2017-18: In 20 games, scored three goals and 14 assists for 14 points. Named to Northern Collegiate Hockey Association Harris Cup Playoffs All-Tournament Team. Academic All-NCHA selection. Scored two goals for two points in 6-0 win over Lawrence on Jan. 13. Netted one goal with one assist for two points in 6-2 win over Concordia-Wisconsin on Nov. 3. Had games with two assists for two points in 4-1 win over Marian on Dec. 2, in 7-0 win over Lake Forest on Jan. 5 and in 3-0 win over Marian in the NCHA Harris Playoffs semifinals on Feb. 24.

LeSage's Career Statistics

Year	GP	G	A	Pts	Pen-PIM	PPG	SHG	GWG
2016	11	4	0	4	1-2	2	0	0
2017	10	0	3	3	1-2	0	0	0
2018	20	3	14	17	2-4	0	0	0
Totals	41	7	17	24	4-8	2	0	0

LeSage's Career Bests

Goals: 2 (2 times, last 1/13/18 vs. Lawrence) Assists: 2 (4 times, last 2/24/18 vs. Marian) Points: 2 (7 times, last 2/24/18 vs. Marian)

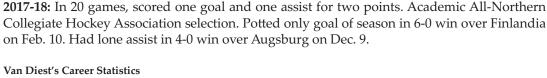
Multi-Goal Games: 2 Multi-Point Games: 7

First Career Goal: 11/28/15 vs. Buffalo State First Career Assist: 10/28/16 vs. Marian

6 Clay Van Diest



Jr. - Defense - 6-1 - 205 - Helena, Mont. - Virden Oil Capitals (MJHL)





van Die	an Diest's Career Statistics											
Year	GP	G	A	Pts	Pen-PIM	PPG	SHG	GWG				
2016	29	1	8	9	6-23	0	0	1				
2017	26	2	4	6	4-8	0	1	0				
2018	20	1	1	2	6-12	0	0	0				
Totals	75	4	13	17	16-43	0	1	1				

Van Diest's Career Bests

Goals: 1 (4 times, last 2/10/18 vs. Finlandia) Assists: 2 (2 times, last 10/29/16 vs. Marian)

Points: 3 (10/29/16 vs. Marian)

Multi-Goal Games: 0 Multi-Point Games: 3

First Career Goal: 1/16/16 vs. Finlandia First Career Assist: 11/20/15 vs. UW-Superior

8 Timmy Nicksic

Fr. - Forward - 5-10 - 185 - Tomah, Wis. - Des Moines Buccaneers (USHL)



2017-18: In 29 games, scored six goals and 12 assists for 18 points. Totaled one goal and one assist for two points in 5-2 win over Augsburg in NCAA Division III quarterfinal on March 17. Scored game-winning goal in 2-1 overtime win over Adrian to win NCHA Harris Cup Playoffs on March 3. Had one goal and two assists for three points in 7-2 win over Marian on Jan. 12. Also scored goals in 3-2 win over Lawrence on Dec. 1, in 5-4 loss to Northland on Jan. 19 and in 5-1 win over Trine on Jan. 27.

Nicksic's Career Statistics									
Year	GP	G	A	Pts	Pen-PIM	PPG	SHG	GWG	
2018	29	6	12	18	10-20	0	0	1	
Totals	29	6	12	18	10-20	0	0	1	

Nicksic's Career Bests

Goals: 1 (6 times, last 3/17/18 vs. Augsburg)

Assists: 2 (1/12/18 vs. Marian) Points: 3 (1/12/18 vs. Marian) Multi-Goal Games: 0

Multi-Point Games: 2

First Career Goal: 12/1/17 vs. Lawrence First Career Assist: 11/11/17 vs. Adrian

9 Dominick Sacco

So. - Forward - 5-9 - 170 - Brooklyn, N.Y. - New York Jr. Aviators (NA3HL)



2017-18: In 29 games, scored 10 goals and 16 assists for 26 points. Has scored in 20 of 29 games this season, tied with Tanner Froese for most on the team. Finished with three assists in 5-2 win over Augsburg in NCAA Division III quarterfinal on March 17. Scored one goal and one assist for two points in 3-1 win over Lawrence on Feb. 17. Tallied two assists for two points in 3-1 win over Augsburg on Dec. 8 and in 5-1 win over Trine on Jan. 27.

Sacco's Career Statistics									
Year	GP	G	\mathbf{A}	Pts	Pen-PIM	PPG	SHG	GWG	
2017	26	7	8	15	12-24	2	0	2	
2018	29	10	16	26	4-8	4	0	1	
Totals	55	17	24	41	16-32	6	0	3	

Sacco's Career Bests

Goals: 1 (17 times, last 2/17/18 vs. Lawrence)

Assists: 3 (3/17/18 vs. Augsburg) Points: 3 (3/17/18 vs. Augsburg)

Multi-Goal Games: 0

Multi-Point Games: 7

First Career Goal: 10/29/16 vs. Marian First Career Assist: 11/4/16 vs. Lake Forest

Bates

Fr. - Forward - 5-11 - 180 - Evanston, Ill. - Janesville Jets (NAHL)



2017-18: In 30 games, scoring 11 goals and 14 assists for 25 points. Has scored in 18 games this season. Named to Northern Collegiate Hockey Association All-Freshmen Team. Scored three assists for three points in 4-1 win over MSOE on Nov. 4. Scored two goals for two points in 4-3 loss to St. Scholastica on Jan. 20. Finished with one goal and one assist for two points in 3-0 win over Trine on Nov. 10, in 5-4 loss to Northland on Jan. 19, in 6-0 win over Finlandia on Feb. 10 and in 3-1 win over Lawrence on Feb. 16.

Bates' Career Statistics										
Year	GP	G	\mathbf{A}	Pts	Pen-PIM	PPG	SHG	GWG		
2018	30	11	14	25	7-14	5	0	5		
Totals	30	11	14	25	7-14	5	0	5		

Bates' Career Bests

Goals: 2 (1/20/18 vs. St. Scholastica) Assists: 3 (11/4/17 vs. MSOE) Points: 3 (11/4/17 vs. MSOE) Multi-Goal Games: 1 Multi-Point Games: 5

First Career Goal: 11/10/17 vs. Trine

First Career Assist: 11/3/17 vs. Concordia-Wis.

Jack



Fr. - Defenseman - 6-2 - 195 - Calgary, Alberta - Camrose Kodiaks (AJHL)

2017-18: In four games, scored three assists for three points. Netted all three of his assists on the season in 7-0 win over Lake Forest on Jan. 5.



Thomas' Career Statistics

Year	GP	G	A	Pts	Pen-PIM	PPG	SHG	GWG
2018	4	0	3	3	0-0	0	0	0
Totals	4	0	3	3	0-0	0	0	0

Thomas' Career Bests

Goals: n/a

Assists: 3 (1/5/18 vs. Lake Forest) Points: 3 (1/5/18 vs. Lake Forest)

Multi-Goal Games: 0 Multi-Point Games: 1 First Career Goal: n/a

First Career Assist: 1/5/18 vs. Lake Forest

12 Keegan Milligan



Fr. - Forward - 6-0 - 205 - Emerald Park, Saskatchewan - Nipawin Hawks (SJHL)

2017-18: In 30 games, scored 12 goals and 13 assists for 25 points. Named to Northern Collegiate Hockey Association All-Freshmen Team. Pumped in four goals for four points in 7-0 win over Lake Forest on Jan. 5. Had one goal and one assist for two points in 6-2 win over Concordia-Wisconsin on Nov. 3, in 2-2 tie with Manhattanville on Nov. 24, in 4-0 win over Augsburg on Dec. 9, in 7-2 win over Marian on Jan. 12, in 5-1 win over Trine on Jan. 27 and in 6-0 win over Finlandia on Feb. 10.

Milligan's Career Statistics

Year	GP	G	A	Pts	Pen-PIM	PPG	SHG	GWG
2018	30	12	13	25	3-6	5	0	1
Totals	30	12	13	25	3-6	5	0	1

Milligan's Career Bests

Goals: 4 (1/5/18 vs. Lake Forest)

Assists: 1 (13 times, last 2/24/18 vs. Marian)

Points: 4 (1/5/18 vs. Lake Forest)

Multi-Goal Games: 1

Multi-Point Games: 7

First Career Goal: 11/3/17 vs. Concordia-Wisconsin First Career Assist: 11/3/17 vs. Concordia-Wisconsin

14 Tyler Andrews



Jr. - Defense - 6-2 - 205 - Anchorage, Alaska - Kenai River Brown Bears (NAHL)

2017-18: In 25 games, scored two goals and eight assists for 10 points. Scored two assists for two points in 3-1 win over Lawrence on Feb. 17. Scored single goals in 3-1 win over Augsburg on Dec. 8 and in 8-1 win over Finlandia on Feb. 9.

Andrews' Career Statistics

Year	GP	G	A	Pts	Pen-PIM	PPG	SHG	GWG
2016	27	1	9	10	6-12	0	0	0
2017	22	2	7	9	9-19	0	0	0
2018	25	2	8	10	6-12	0	0	1
Totals	74	5	24	29	21-42	0	0	1

Andrews' Career Bests

Goals: 1 (5 times, last 2/9/18 vs. Finlandia)

Assists: 2 (4 times, last 2/17/18 vs. Lawrence) Points: 2 (5 times, last 2/17/18 vs. Lawrence)

Multi-Goal Games: 0

Multi-Point Games: 5

First Career Goal: 3/25/16 vs. UMass-Boston

First Career Assist: 11/6/15 vs. Lake Forest

15

Tanner Froese

Sr. - Forward - 6-0 - 185 - Estevan, Saskatchewan - Estevan Bruins (SJHL)



2017-18: Captain. In 30 games, scored 12 goals and 17 assists for 29 points – all team-high totals. Has scored in 20 games this season, tied with Dominick Sacco for most on the team. All-Northern Collegiate Hockey Association selection for second consecutive season. Named to NCHA Harris Cup Playoffs All-Tournament Team. Scored three points on one goal and two assists in 4-1 win over MSOE on Nov. 4. Had three assists for three points in 6-0 win over Lawrence on Jan. 13. Scored one goal and one assist for two points in 4-1 win over Marian on Dec. 2 and in 8-1 win over Finlandia on Feb. 9. Had two-assist games in 6-2 win over Concordia-Wisconsin on Nov. 3, in 4-3 overtime win over Adrian on Nov. 11 and in 4-3 loss to St. Scholastica on Jan. 20.

Froese's	Career 9	Statistics						
Year	GP	G	\mathbf{A}	Pts	Pen-PIM	PPG	SHG	GWG
2015	26	8	8	16	1-2	3	0	1
2016	30	7	13	20	1-2	2	1	0
2017	29	13	9	22	4-8	3	2	2
2018	30	12	17	29	5-10	2	0	2
Totals	115	40	47	87	11-22	10	3	5

Froese's Career Bests

Goals: 2 (2 times, last 1/13/17 vs. Finlandia) Assists: 3 (3 times, last 1/13/18 vs. Lawrence) Points: 3 (7 times, last 1/13/18 vs. Lawrence)

Multi-Goal Games: 2 Multi-Point Games: 18

First Career Goal: 11/7/14 vs. Finlandia First Career Assist: 11/8/14 vs. Finlandia

16 Luke Karakas



Sr. - Forward - 5-10 - 190 - Green Bay, Wis. - Neepawa Natives (MJHL)

2017-18: In 28 games, scored four goals and 10 assists for 14 points. Scored three assists for three points in 8-1 win over Finlandia on Dec. 9. Scored single goals in 2-1 win over UW-Stevens Point on Nov. 18, in consecutive 3-1 wins over Lawrence on Feb. 16-17 and in 5-2 win over Augsburg in NCAA Division III quarterfinal on March 17. Transferred from UW-Superior after freshman year.

Karakas' Career Statistics at St. Norbert

Year	GP	G	A	Pts	Pen-PIM	PPG	SHG	GWG
2016	3	0	0	0	2-4	0	0	0
2017	25	2	9	11	9-18	0	0	0
2018	29	4	10	14	11-22	0	0	1
Totals	57	6	19	25	22-44	0	0	1

Karakas' Career Bests at St. Norbert

Goals: 1 (6 times, last 3/17/18 vs. Augsburg)

Assists: 3 (2/9/18 vs. Finlandia) Points: 3 (2/9/18 vs. Finlandia)

Multi-Goal Games: 0
Multi-Point Games: 2

First Career Goal: 11/12/16 vs. Aurora First Career Assist: 10/28/16 vs. Marian

Roman Uchyn

Jr. - Forward - 6-0 - 195 - Chicago, Ill. - Lone Star Brahmas (NAHL)



2017-18: In 28 games, scored eight goals and nine assists for 17 points. Scored one goal and one assist for two points in 5-1 win over Trine on Jan. 27 and in 6-0 win over Finlandia on Feb. 10. Netted two assists for two points in 7-0 win over Lake Forest on Jan. 5.

Uchyn	's Career	Statistics
Voor	CP	C

Year	GP	G	\mathbf{A}	Pts	Pen-PIM	PPG	SHG	GWG
2016	29	13	7	20	12-27	5	0	1
2017	28	11	9	20	5-10	5	0	3
2018	28	8	9	17	11-22	4	0	0
Totals	85	32	25	57	28-56	14	0	4

Uchyn's Career Bests

Goals: 2 (1/29/16 vs. Concordia-Wis.) Assists: 2 (3 times, last 1/5/18 vs. Lake Forest)

Points: 2 (10 times, last 2/10/18 vs. Finlandia)

Multi-Goal Games: 1 Multi-Point Games: 10

First Career Goal: 11/6/15 vs. Lake Forest First Career Assist: 12/5/15 vs. Lawrence

Romain Wild

Fr. - Forward - 5-10 - 165 - Mex, Switzerland - Okanagan HC Europe (USPHL)


2017-18: Has not played this season.



William

Yates

Fr. - Forward - 6-1 - 195 - Grosse Pointe Park, Mich. - New Jersey Hitmen (USPHL)



2017-18: In 24 games, has five goals and nine assists for 14 points. Totaled two goals and two assists for four points in 8-1 win over Finlandia on Feb. 9. Scored single goals in 3-2 win over Lawrence on Dec. 1, in 3-1 win over Augsburg on Dec. 8 and in 5-3 win over Aurora on Jan. 6.

Year	GP	G	Α	Pts	Pen-PIM	PPG	SHG	GWG
2018	24	5	9	14	8-16	0	0	1
Totals	24	5	9	14	8-16	0	0	1

Yates' Career Bests

Goals: 2 (2/9/18 vs. Finlandia) Assists: 2 (2/9/18 vs. Finlandia) Points: 4 (2/9/18 vs. Finlandia) Multi-Goal Games: 1

Multi-Point Games: 1

First Career Goal: 12/1/17 vs. Lawrence

First Career Assist: 11/18/17 vs. UW-Stevens Point

Steven **Phillips**





2017-18: Assistant captain. In 30 games, scored nine goals and 11 assists for 20 points. Scored a point in 19 games this season, second-highest on the team. Has team-high five game-winning goals, coming in 6-2 win over Concordia-Wisconsin on Nov. 3, in 3-1 win over UW-Eau Claire on Nov. 17, in 5-1 win over Trine on Jan. 27, in 4-1 win over St. Scholastica on Feb. 2 and in 3-0 win over Marian in NCHA Harris Cup Playoffs semifinal on Feb. 24. Scored two assists for two points in 8-1 win over Finlandia on Feb. 9.

17-37

GWG 1 1

5

Phillip	s' Career	Statistics					
Year	GP	G	\mathbf{A}	Pts	Pen-PIM	PPG	SHG
2016	31	7	5	12	5-10	1	0
2017	29	9	10	19	9-21	0	0
2018	30	9	11	20	3-6	1	1

26

90 Phillips' Career Bests

Totals

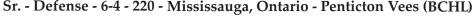
Goals: 3 (2/11/17 vs. St. Scholastica) Assists: 3 (2/11/17 vs. St. Scholastica) Points: 6 (2/11/17 vs. St. Scholastica)

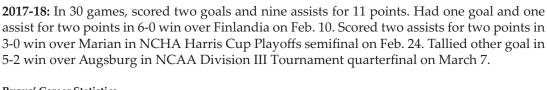
Multi-Goal Games: 1 Multi-Point Games: 6

First Career Goal: 10/30/15 vs. Marian First Career Assist: 11/13/15 vs. Aurora











Rygus'	Career S	tatistics						
Year	GP	G	Α	Pts	Pen-PIM	PPG	SHG	GWG
2015	26	0	3	3	9-18	0	0	0
2016	31	3	5	8	12-24	0	0	2
2017	28	3	2	5	9-18	0	0	1
2018	30	2	10	11	22-58	0	0	1
Totals	115	8	20	27	52-118	0	0	4

Rygus' Career Bests

Goals: 1 (8 times, last 3/17/18 vs. Augsburg)

Assists: 2 (2/24/18 vs. Marian)

Points: 2 (2 times, last 2/24/18 vs. Marian)

Multi-Goal Games: 0 Multi-Point Games: 2

First Career Goal: 10/30/15 vs. Marian First Career Assist: 11/28/14 vs. Buffalo State

22

Steven Mather

Fr. - Forward - 6-0 - 210 - Issaquah, Wash. - Shreveport Mudbugs (NAHL)

2017-18: In 12 games, scored four goals for four points. Tallied single goals in 7-0 win over Lake Forest on Jan. 5, in 6-0 win over Lawrence on Jan. 13, in 5-0 win over Northland on Feb. 3 and in 8-1 win over Finlandia on Feb. 9.



Mather's Career Statistics

Year	GP	G	A	Pts	Pen-PIM	PPG	SHG	GWG
2018	12	4	0	4	3-6	1	0	1
Totals	12	4	0	4	3-6	1	0	1

Mather's Career Bests

Goals: 1 (4 times, last 2/9/18 vs. Finlandia)

Assists: n/a

Points: 1 (4 times, last 2/9/18 vs. Finlandia)

Multi-Goal Games: 0 Multi-Point Games: 0

First Career Goal: 1/5/18 vs. Lake Forest


First Career Assist: n/a

23



Kurt So. - Forward - 6-1 - 200 - Lake Country, British Columbia - Surrey Eagles (BCHL)

2017-18: In 29 games, scored nine goals and four assists for 13 points. Has four power-play goals and three game-winning goals. Scored two goals for two points in 7-2 win over Marian on Jan. 12. Had one goal and one assist for two points in 5-0 win over Northland on Feb. 3.



Black's Career Statistics

Year	GP	G	\mathbf{A}	Pts	Pen-PIM	PPG	SHG	GWG
2017	27	3	5	8	8-16	1	0	2
2018	29	9	4	13	12-24	4	0	3
Totals	56	12	9	21	20-40	5	0	5

Black's Career Bests

Goals: 2 (1/12/18 vs. Marian)

Assists: 1 (9 times, last 2/10/18 vs. Finlandia) Points: 2 (2 times, last 2/3/18 vs. Northland)

Multi-Goal Games: 1

Multi-Point Games: 2

First Career Goal: 11/25/16 vs. Manhattanville First Career Assist: 11/4/16 vs. Lake Forest

24

Logan Froberg

Fr. - Forward - 5-9 - 180 - Green Bay, Wis. - Minnesota Iron Rangers (SIJHL)

2017-18: In four games, scored one goal for one point. Posted lone goal of season in 8-1 win over Finlandia on Feb. 9.



Froberg's Career Statistics

Year	GP	G	Α	Pts	Pen-PIM	PPG	SHG	GWG
2018	4	1	0	1	0-0	1	0	0
Totals	4	1	0	1	0-0	1	0	0

Froberg's Career Bests

Goals: 1 (2/9/18 vs. Finlandia)

Assists: n/a

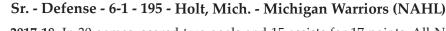
Points: 1 (2/9/18 vs. Finlandia)

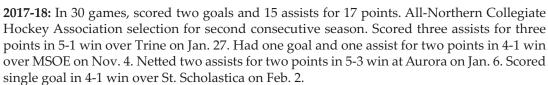
Multi-Goal Games: 0 Multi-Point Games: 0

First Career Goal: 2/9/18 vs. Finlandia

First Career Assist: n/a

 $25 \begin{array}{c} \text{Sean} \\ \text{Campbell} \end{array}$







Campbell's Career Statistics

Year	GP	G	A	Pts	Pen-PIM	PPG	SHG	GWG
2015	24	2	7	9	4-8	1	0	0
2016	28	4	5	9	13-26	1	1	2
2017	29	7	7	14	11-22	3	0	1
2018	30	2	15	17	11-22	1	1	0
Totals	111	15	34	49	39-78	6	2	3

Campbell's Career Bests

Goals: 1 (15 times, last 2/2/18 vs. St. Scholastica)

Assists: 3 (1/27/18 vs. Trine) Points: 3 (1/27/18 vs. Trine) Multi-Goal Games: 0 Multi-Point Games: 8

First Career Goal: 11/8/14 vs. Finlandia First Career Assist: 11/7/14 vs. Finlandia

$26_{\,\text{Christensen}}^{\quad \text{Riley}}$

Jr. - Forward - 5-8 - 185 - De Pere, Wis. - Amarillo Bulls (NAHL)

2017-18: In 22 games, scored six goals and 14 assists for 20 points. Has scored in 14 of his 21 games this season. Scored two goals and one assist for three points in 4-0 win over Augsburg on Dec. 9. Had three assists for three points in 6-2 win over Concordia-Wisconsin on Nov. 3. Tallied one goal and one assists for two points in 5-1 win over Trine on Jan. 27. Finished with two assists for two points in 4-3 overtime win over Adrian on Nov. 11.

Christensen's Career Statistics											
Year	GP	G	\mathbf{A}	Pts	Pen-PIM	PPG	SHG	GWG			
2016	26	13	13	26	1-2	3	0	2			
2017	27	11	10	21	4-8	3	0	0			
2018	22	6	14	20	4-8	1	0	1			
Totals	76	30	37	67	9-18	7	0	3			

Christensen's Career Bests

Goals: 2 (5 times, last 12/9/17 vs. Augsburg) Assists: 3 (11/3/17 vs. Concordia-Wisconsin)

Points: 4 (3/19/16 vs. Augsburg)

Multi-Goal Games: 5 Multi-Point Games: 19

First Career Goal: 11/7/15 vs. Lake Forest First Career Assist: 11/7/15 vs. Lake Forest

27 Brad Pung

Jr. - Forward - 6-2 - 195 - Grand Ledge, Mich. - Soo Eagles (NAHL)



2017-18: Assistant captain. In 30 games, scored seven goals and 10 assists for 17 points. Academic All-Northern Collegiate Hockey Association selection. Posted two assists for two points in 8-1 win over Finlandia on Feb. 9. Opened the season with single goals in first four games of the season – a 6-2 win over Concordia-Wisconsin on Nov. 3, a 4-1 win over MSOE on Nov. 4, a 3-0 win over Trine on Nov. 10 and a 4-3 overtime win over Adrian on Nov. 11.

Pung's	Career S							
Year	GP	G	\mathbf{A}	Pts	Pen-PIM	PPG	SHG	GWG
2016	30	6	11	17	7-14	1	0	1
2017	29	7	11	18	11-25	2	0	2
2018	30	7	10	17	9-18	3	0	1
Totals	89	20	32	52	27-57	6	0	4

Pung's Career Bests

Goals: 1 (20 times, last 2/3/18 vs. Northland) Assists: 2 (3 times, last 2/9/18 vs. Finlandia)

Points: 3 (11/7/15 vs. Lake Forest)

Multi-Goal Games: 0 Multi-Point Games: 6

First Career Goal: 11/7/15 vs. Lake Forest First Career Assist: 11/7/15 vs. Lake Forest

28

Luke Davison

Fr. - Defenseman - 6-0 - 185 - De Pere, Wis. - Minot Minotauros (NAHL)



2017-18: In 26 games, scored five goals and 13 assists for 18 points. Named to Northern Collegiate Hockey Association All-Freshmen Team. Scored one goal with two assists for three points in 8-1 win over Finlandia on Feb. 9. Had one goal and one assist for two points in 7-0 win over Lake Forest on Jan. 5. Registered two assists for two points in 4-1 win over Marian on Dec. 2, in 7-2 win over Marian on Jan. 12, in 6-0 win over Finlandia on Feb. 10 and in 3-1 win over Lawrence on Feb. 16.

Davison's Career Statistics

Year	GP	G	A	Pts	Pen-PIM	PPG	SHG	GWG
2018	26	5	13	18	13-29	3	0	0
Totals	26	5	13	18	13-29	3	0	0

Davison's Career Bests

Goals: 1 (5 times, last 2/9/18 vs. Finlandia) Assists: 2 (4 times, last 2/16/18 vs. Lawrence)

Points: 3 (2/9/18 vs. Finlandia)

Multi-Goal Games: 0 Multi-Point Games: 6

First Career Goal: 11/11/17 vs. Adrian

First Career Assist: 11/18/17 vs. UW-Stevens Point

29

T.J. Black

Jr. - Goaltender - 5-9 - 180 - Wheaton, Ill. - Lone Star Brahmas (NAHL)



2017-18: In 30 games, owns a 25-3-1 record with a 1.39 goals against average and .940 save percentage. His 25 wins this season ties a St. Norbert season record (Kyle Jones, 2006-07). Has four shutouts. All-Northern Collegiate Hockey Association selection for second straight year. Named to NCHA Harris Cup Playoffs All-Tournament Team and was named its Most Valuable Player for second consecutive season. Finished with a season-high 40 saves in 3-2 overtime loss to Adrian on Jan. 26. Stopped 37 shots in 3-1 win over UW-Eau Claire on Nov. 17 and in 3-1 win over Augsburg on Dec. 9. Made 35 saves in 2-2 tie with Manhattanville on Nov. 24. Made 30 saves in 2-1 win over UW-Stevens Point on Nov. 18. Turned away 26 shots in 2-1 overtime win over Adrian for NCHA Harris Cup Playoffs championship on March 3.

Black's Career Statistics

Year	GP	Minutes	GA	GAA	Saves	Sv Pct.	W-L-T
2016	13	783:52	22	1.68	268	.924	10-2-1
2017	21	1240:58	27	1.31	419	.939	17-3-1
2018	30	1683:02	39	1.39	609	.940	25-3-1
Totals	64	3707:52	88	1.42	1296	.936	52-8-3

Black's Career Bests

Goals Allowed (Fewest - Game): 0 (12 times, last 2/24/18 vs. Marian)

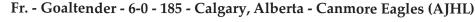
Saves (Game): 45 (1/21/17 vs. Adrian)

Saves Percentage (Game): 1.000 (8 times, last 2/25/17 vs. St. Scholastica)

First Career Win: 11/14/15 vs. Aurora First Career Shutout: 1/16/16 vs. Finlandia

35

Ryan Bontorin





2017-18: In five games, owns an 0-1 record with a 1.63 goals against average and .917 save percentage. All five games were relief appearances. Made 10 saves in 6-0 win over Lawrence on Jan. 13. Turned away nine shots in 8-1 win over Finlandia on Feb. 9.

Bontorin's Career Statistics

Year	GP	Minutes	GA	GAA	Saves	Sv Pct.	W-L-T
2018	5	110:11	3	1.63	33	.917	0-1-0
Totals	5	110:11	3	1.63	33	.917	0-1-0

Bontorin's Career Bests

Goals Allowed (Fewest - Game): 0 (3 times, last 2/10/18 vs. Finlandia)

Saves (Game): 10 (1/13/18 vs. Lawrence)

Saves Percentage (Game): 1.000 (3 times, last 2/10/18 vs. Finlandia)

First Career Win: n/a First Career Shutout: n/a



2017-18 St. Norbert College Hockey St. Norbert College Combined Team Statistics (as of Mar 17, 2018) All games



Date	Opponent		Score	Att.
* 11/3/17	CONCORDIA-WIS.	W	6-2	811
* 11/4/17	#15 MSOE	W	4-1	933
* 11/10/17	TRINE UNIV.	W	3-0	826
* 11/11/17	#2 ADRIAN COLLEGE	Wot	4-3	1002
11/17/17	at #14 UW-Eau Claire	W	3-1	1150
11/18/17	at #5 UW-Stevens Point	W	2-1	1362
11/24/17	MANHATTANVILLE	Tot	2-2	870
11/25/17	MANHATTANVILLE	Wot	2-1	743
* 12/1/17	at Lawrence Univ.	W	3-2	721
* 12/2/17	at Marian Univ.	W	4-1	376
12/8/17	#7 AUGSBURG UNIV.	W	3-1	768
12/9/17	#7 AUGSBURG UNIV.	W	4-0	865
1/2/18	at MSOE	L	1-2	231
* 1/5/18	at Lake Forest College	W	7-0	239
* 1/6/18	at Aurora Univ.	W	5-3	278
* 1/12/18	MARIAN UNIV.	W	7-2	956
* 1/13/18	LAWRENCE UNIV.	W	6-0	1032
* 1/19/18			0-0 4-5	425
1/1//10	at Northland College	L		
1/20/10	at St. Scholastica	L	3-4	287
1/20/10	at #1 Adrian College	Lot	2-3	921
1/2//10	at Trine Univ.	W	5-1	215
2/2/10	ST. SCHOLASTICA	W	4-1	987
* 2/3/18	NORTHLAND COLLEGE	W	5-0	890
* 2/9/18	at Finlandia Univ.	W	8-1	156
* 2/10/18	FINLANDIA UNIV.	W	6-0	921
2/16/18	LAWRENCE UNIV.	W	3-1	912
2/17/18	LAWRENCE UNIV.	W	3-1	980
2/24/18	#13 MARIAN UNIV.	W	3-0	1256
3/3/18	at #1 Adrian College	Wot	2-1	999
3/17/18	#11 AUGSBURG UNIV.	W	5-2	1641
TEAM STAT		SNC		OPP
SHOT STAT				
Goals-Shot	attempts	119-1041		42-694
Shot pct.		.114		.061
Goals/Gam	e	4.0		1.4
Shots/Gam	e	34.7		23.1
POWER PLA	AYS			
Goals-Powe	er Plays	35-160		10-122
Conversion	Percent	.219		.082
GOAL BREA	KDOWN			
Power Play		35		10
Short-hand		2		2
Empty net		4		0
Penalty		0		0
Unassisted		4		3
Overtime		3		1
PENALTIES		J		'
Number		157		196
Minutes		334		491
	ama			
Penalties/G		5.2		6.5
Pen minute	S/Game	11.1		16.4

Red	Over	all		Hom	ne		Away N			ıl		
ALI	GAMES	25-4	-1		16-0	-1		9-4-0		0-0-0		
CO	NFERENCE	15-3	-0		9-0-	0		6-3-0		0-0-0		
NON-CONFERENCE			-1		7-0-	1		3-1-0		0-0-0		
##	Player		gp	g	a	pts	sh	sh%	pen-min	pp	sh	
15	Tanner Froese		30	12	17	29	0	.000	5-10	2	0	
9	Dominick Sacco		29	10	16	26	0	.000	4-8	4	0	
12	Keegan Milligan		30	12	13	25	0	.000	3-6	5	0	
10	Peter Bates		30	11	14	25	0	.000	7-14	5	0	
20	Steven Phillips		30	9	11	20	0	.000	3-6	1	1	
26	Riley Christensen		22	6	14	20	0	.000	4-8	1	0	
8	Timmy Nicksic		29	6	12	18	0	.000	10-20	0	0	
28	Luke Davison		26	5	13	18	0	.000	13-29	3	0	
17	Roman Uchyn		28	8	9	17	0	.000	11-22	4	0	
27	Brad Pung		30	7	10	17	0	.000	9-18	3	0	
5	Nick LeSage		20	3	14	17	0	.000	2-4	0	0	
25	Sean Campbell		30	2	15	17	0	.000	11-22	1	1	
19	William Yates		24	5	9	14	0	.000	8-16	0	0	
16	Luke Karakas		29	4	10	14	0	.000	11-22	0	0	
23	Kurt Black		29	9	4	13	0	.000	12-24	4	0	
21	Chris Rygus		30	2	9	11	0	.000	22-58	0	0	
14	Tyler Andrews		25	2	8	10	0	.000	6-12	0	0	
2	Alfred Johansson		26	0	8	8	0	.000	3-9	0	0	
22	Steven Mather		12	4	0	4	0	.000	3-6	1	0	
11	Jack Thomas		4	0	3	3	0	.000	0-0	0	0	
6	Clay Van Diest		20	1	1	2	0	.000	6-12	0	0	
29	T.J. Black		30	0	2	2	0	.000	1-2	0	0	
24	Logan Froberg		4	1	0	1	0	.000	0-0	1	0	
3	Lane Valimont		3	0	0	0	0	.000	1-2	0	0	
TM	Team		7	0	0		1041	.000	2-4	0	0	
1101	Total		30		212		1041	.114	157-334	35	2	
	Opponents		30	42	70	112	694		196-491	10	2	
	Орропена		30	72	70	112	074	.001	170 471	10	_	
##	Goalie	gp		min	ga	a:	aavg	saves	save%	w-I-1	+	
1	Kevin O'Hara	 1		20:00	0		0.00	10	1.000	0-0-0	-	
29	T.J. Black	30	16	583:02	39		1.39	609	.940	25-3-		
35	Ryan Bontorin	5		110:11	3		1.63	33	.917	0-1-0		
	EMPTY NET	7		4:30	0		-	0	.000	0-0-0		
1111	Total	30	18	317:43	42		1.39	652	.939	25-4-	_	
	Opponents	30		317:43	119		3.93	922	.886	4-25-		
	Орропоніз	50		317.10	117		0.70	122	.000	1 20	•	
Δtt	endance Summary					SN	C	(Opponent			
Tot						1639			7360			
	es/Avg Per Date					17/96						
	utral Site #/Avg					0/						
	2 a. O					JI	-					
Go	als by Period	1	lst	2nd	3rd	OT	To	otal				
===	N		40	2110	4.6			110				

Dates/Avg Per Date Neutral Site #/Avg					13/566	
Goals by Period	1st	2nd	3rd	ОТ	Total	
St. Norbert College	42	28	46	3	119	
Opponents	8	15	18	1	42	
Shots by Period	1st	2nd	3rd	OT	Total	
St. Norbert College	341	346	337	17	1041	
Opponents	221	247	220	6	694	
Saves by Period	1st	2nd	3rd	ОТ	Total	
St. Norbert College	213	232	202	5	652	
Opponents	303	314	291	14	922	